

Cochrane Database of Systematic Reviews

Intermittent preventive treatment for malaria in infants (Review)

Esu EB, Oringanje C, Meremikwu MM

Esu EB, Oringanje C, Meremikwu MM. Intermittent preventive treatment for malaria in infants. *Cochrane Database of Systematic Reviews* 2019, Issue 12. Art. No.: CD011525. DOI: 10.1002/14651858.CD011525.pub2.

www.cochranelibrary.com

Intermittent preventive treatment for malaria in infants (Review) Copyright © 2019 The Authors. Cochrane Database of Systematic Reviews published by John Wiley & Sons, Ltd. on behalf of The Cochrane Collaboration. WILEY



TABLE OF CONTENTS

Intermittent preventive treatment for malaria in infants (Review)

Copyright © 2019 The Authors. Cochrane Database of Systematic Reviews published by John Wiley & Sons, Ltd. on behalf of The Cochrane Collaboration.



[Intervention Review]

Intermittent preventive treatment for malaria in infants

Ekpereonne B Esu¹, Chioma Oringanje², Martin M Meremikwu³

¹Department of Public Health, College of Medical Sciences, University of Calabar, Calabar, Nigeria. ²GIDP Entomology and Insect Science, University of Tucson, Tucson, Arizona, USA. ³Department of Paediatrics, University of Calabar Teaching Hospital, Calabar, Nigeria

Contact address: Ekpereonne B Esu, Department of Public Health, College of Medical Sciences, University of Calabar, Calabar, Cross River State, Nigeria. rhonematic@yahoo.com, ekpereonneesu@gmail.com.

Editorial group: Cochrane Infectious Diseases Group. **Publication status and date:** New, published in Issue 12, 2019.

Citation: Esu EB, Oringanje C, Meremikwu MM. Intermittent preventive treatment for malaria in infants. *Cochrane Database of Systematic Reviews* 2019, Issue 12. Art. No.: CD011525. DOI: 10.1002/14651858.CD011525.pub2.

Copyright © 2019 The Authors. Cochrane Database of Systematic Reviews published by John Wiley & Sons, Ltd. on behalf of The Cochrane Collaboration. This is an open access article under the terms of the Creative Commons Attribution-Non-Commercial Licence, which permits use, distribution and reproduction in any medium, provided the original work is properly cited and is not used for commercial purposes.

ABSTRACT

Background

Intermittent preventive treatment could help prevent malaria in infants (IPTi) living in areas of moderate to high malaria transmission in sub-Saharan Africa. The World Health Organization (WHO) policy recommended IPTi in 2010, but its adoption in countries has been limited.

Objectives

To evaluate the effects of intermittent preventive treatment (IPT) with antimalarial drugs to prevent malaria in infants living in malariaendemic areas.

Search methods

We searched the following sources up to 3 December 2018: the Cochrane Infectious Diseases Group Specialized Register, CENTRAL (the Cochrane Library), MEDLINE (PubMed), Embase (OVID), LILACS (Bireme), and reference lists of articles. We also searched the metaRegister of Controlled Trials (mRCT) and the WHO International Clinical Trials Registry Platform (ICTRP) portal for ongoing trials up to 3 December 2018.

Selection criteria

We included randomized controlled trials (RCTs) that compared IPT to placebo or no intervention in infants (defined as young children aged between 1 to 12 months) in malaria-endemic areas.

Data collection and analysis

The primary outcome was clinical malaria (fever plus asexual parasitaemia). Two review authors independently assessed trials for inclusion, evaluated the risk of bias, and extracted data. We summarized dichotomous outcomes and count data using risk ratios (RR) and rate ratios respectively, and presented all measures with 95% confidence intervals (CIs). We extracted protective efficacy values and their 95% CIs; when an included trial did not report this data, we calculated these values from the RR or rate ratio with its 95% CI. Where appropriate, we combined data in meta-analyses and assessed the certainty of the evidence using the GRADE approach.

Main results

We included 12 trials that enrolled 19,098 infants; all were conducted in sub-Saharan Africa. Three trials were cluster-RCTs. IPTi with sulfadoxine-pyrimethamine (SP) was evaluated in 10 trials from 1999 to 2013 (n = 15,256). Trials evaluating ACTs included dihydroartemisinin-piperaquine (1 trial, 147 participants; year 2013), amodiaquine-artesunate (1 study, 684 participants; year 2008), and

Intermittent preventive treatment for malaria in infants (Review)



SP-artesunate (1 trial, 676 participants; year 2008). The earlier studies evaluated IPTi with SP, and were conducted in Tanzania (in 1999 and 2006), Mozambique (2004), Ghana (2004 to 2005), Gabon (2005), Kenya (2008), and Mali (2009). One trial evaluated IPTi with amodiaquine in Tanzania (2000). Later studies included three conducted in Kenya (2008), Tanzania (2008), and Uganda (2013), evaluating IPTi in multiple trial arms that included artemisinin-based combination therapy (ACT).

Although the effect size varied over time and between drugs, overall IPTi impacts on the incidence of clinical malaria overall, with a 27% reduction (rate ratio 0.73, 0.65 to 0.82; 10 studies, 10,602 participants). The effect of SP appeared to attenuate over time, with trials conducted after 2009 showing little or no effect of the intervention. IPTi with SP probably resulted in fewer episodes of clinical malaria (rate ratio 0.79, 0.74 to 0.85; 8 trials, 8774 participants, moderate-certainty evidence), anaemia (rate ratio 0.82, 0.68 to 0.98; 6 trials, 7438 participants, moderate-certainty evidence), parasitaemia (rate ratio 0.66, 0.56 to 0.79; 1 trial, 1200 participants, moderate-certainty evidence), and fewer hospital admissions (rate ratio 0.85, 0.78 to 0.93; 7 trials, 7486 participants, moderate-certainty evidence). IPTi with SP probably made little or no difference to all-cause mortality (risk ratio 0.93, 0.74 to 1.15; 9 trials, 14,588 participants, moderate-certainty evidence).

Since 2009, IPTi trials have evaluated ACTs and indicate impact on clinical malaria and parasitaemia. A small trial of DHAP in 2013 shows substantive effects on clinical malaria (RR 0.42, 0.33 to 0.54; 1 trial, 147 participants, moderate-certainty evidence) and parasitaemia (moderate-certainty evidence).

Authors' conclusions

In areas of sub-Saharan Africa, giving antimalarial drugs known to be effective against the malaria parasite at the time to infants as IPT probably reduces the risk of clinical malaria, anaemia, and hospital admission. Evidence from SP studies over a 19-year period shows declining efficacy, which may be due to increasing drug resistance. Combinations with ACTs appear promising as suitable alternatives for IPTi.

2 December 2019

Up to date

All studies incorporated from most recent search

All eligible published studies found in the last search (3 Dec, 2018) were included

PLAIN LANGUAGE SUMMARY

Administering antimalarial drugs to prevent malaria in infants

What is the aim of the review?

This Cochrane Review aimed to find out if administering repeated doses of antimalarial treatment to infants living in sub-Saharan Africa can prevent malaria. We found and analysed results from 12 relevant studies conducted between 1999 and 2013 that addressed this question in infants (defined as young children aged between 1 to 12 months).

Key messages

Intermittent preventive treatment with sulfadoxine-pyrimethamine (SP)

Giving SP as preventive antimalarial treatment to infants probably reduced the risk of clinical malaria, anaemia, and hospital admissions in the African countries it was evaluated. However, this effect was attenuated in more recent studies.

Intermittent preventive treatment with artemisinin-based combination therapy (ACT)

Giving ACT as preventive antimalarial treatment to infants may reduce the risk of clinical malaria. It may also reduce the proportion of infants with malaria parasites in their blood.

What was studied in the review?

In areas where malaria is common, infants often suffer repeated episodes of malarial illness. In areas where malaria transmission occurs allyear, some authorities recommend intermittent preventive treatment, which requires giving drugs at regular intervals (at child vaccination visits) regardless of whether the child has malaria symptoms or not to prevent malarial illness.

We studied the effects of IPTi with SP and other medicines (including ACTs) on malaria-related outcomes. Review outcomes included clinical malaria, severe malaria, death, hospital admission, parasitaemia, anaemia, change in haemoglobin level, and side effects.

What are the main results of the review?

Intermittent preventive treatment for malaria in infants (Review)



We included 12 studies that enrolled 19,098 infants. All studies were done in sub-Saharan Africa (Gabon, Ghana, Kenya, Mali, Mozambique, Tanzania, and Uganda). These studies compared infants who received IPTi to those who received placebo pills or nothing. The infants in the IPTi group were given different medicines, in different doses, and for different lengths of time.

Ten studies evaluated IPTi with SP from 1999 to 2013. The effect of SP appear to wane over time, with trials conducted after 2009 showing little or no effect of the intervention. The studies show that IPTi with SP probably resulted in fewer episodes of clinical malaria, anaemia, hospital admission, and blood parasites without symptoms (moderate-certainty evidence). IPTi with SP probably made little or no difference to the risk of death (moderate-certainty evidence).

Since 2009, IPTi some small studies have evaluated artemisinin-based combination medicines and indicate impact on clinical malaria and blood parasites. A small study of IPTi with dihydroartemisinin-piperaquine in 2013 showed up to 58% reduction in episodes of clinical malaria (moderate-certainty evidence) and reductions in proportion of infants with blood parasites (moderate-certainty evidence).

How up-to-date is this review?

The review authors searched for studies published up to 3 December 2018.

SUMMARY OF FINDINGS

Summary of findings for the main comparison. 'Summary of findings' table 1

Intermittent p	reventive treatment in	infants (IPTi) with sulfadoxi	ine-pyrimethamine	(SP) versus place	bo or no IPTi	
Settings: areas Intervention: i	population: children und with moderate to high n ntermittent preventive tr lacebo or no IPTi	nalaria transmission (August :	1999 to September 20)13; Gabon, Ghana	ı, Mali, Mozambique,Tanz	ania, and Uganda)
Outcomes	Anticipated absolute	effects [*] (95% CI)	Relative effect (95% CI)	Number of participants	Certainty of the evi- dence	Comments
	Risk with placebo or no IPTi	Risk with IPTi-SP	_ (93% CI)	(trials)	(GRADE)	
Clinical malaria	74 episodes per 100 infants per year ^a	59 episodes per 100 in- fants per year	Rate ratio 0.79 (0.74 to 0.85)	8774 (8 trials)	⊕⊕⊕⊝ MODERATE ^b	IPTi-SP probably reduced the risk o clinical malaria compared to placel or no IPTi
		(55 to 63)			due to imprecision	
Severe malar- ia	20 episodes per 1000 infants per year ^c	19 episodes per 1000 in- fants per year	Rate ratio 0.92 (0.47 to 1.81)	1347 (2 trials)	⊕⊕⊝⊝ LOWd,e	IPTi-SP may have made little or no difference to the risk of severe malaria compared to placebo or no
		(11 to 31)	. ,		due to inconsistency and imprecision	IPTi
All-cause mor- tality	23 per 1000 per year	21 per 1000 per year (17 to 26)	Risk ratio 0.93 (0.74 to 1.15)	14,588 (9 trials)	⊕⊕⊕⊝ MODERATE ^f	IPTi-SP may have made little or no difference to the risk of death com-
					due to inconsistency	pared to placebo or no IPTi
Hospital ad- mission for	37 episodes per 100 infants per year ^g	32 episodes per 100 in- fants per year	Rate ratio 0.85	7486 (7 trials)	⊕⊕⊕⊝ MODERATE ^h	IPTi-SP probably slightly reduced hospital admission compared to
any reason		(29 to 36)	(0.78 to 0.93)		due to imprecision	placebo or no IPTi
Parasitaemia	60 episodes per 100 infants per year ⁱ	40 episodes per 100 in- fants per year	Rate ratio 0.66	1200 (1 trial)	⊕⊕⊕⊝ MODERATEj	IPTi-SP probably reduced the risk of parasitaemia compared to placebo
	mants per year	(34 to 47)	(0.56 to 0.79)	(/	due to imprecision	or no IPTi



	32 episodes per 100 infants per year ^k	26 episodes per 100 in- fants per year (22 to 31)	Rate ratio 0.82 (0.68 to 0.98)	7438 (6 trials)	⊕⊕⊕⊝ MODERATE ^I due to inconsi	IPTi-SP probably reduced the risk of anaemia compared to placebo or no IPTi istency
						effect of the intervention (and its 95% CI). ants; sulfadoxine-pyrimethamine: SP.
GRADE Worki High certaint Moderate cer Low certainty	ng Group grades of evide y: further research is very tainty: further research is	ence unlikely to change our co likely to have an importa likely to have an importan	nfidence in the estimate	e of effect. ence in the est	imate of effect and n	
The incidence	of severe malaria in the co	ese trials and the overall n ontrol groups was betweer there was considerable va	-	s per child per		o prove equivalence.
Downgraded b nd had no effe Downgraded b The incidence Downgraded b The incidence o Downgraded b Che incidence Downgraded b	y 1 for serious imprecision ct. / 1 due to inconsistency: v of hospital admissions for y 1 due to imprecision: th of parasitaemia in the con / 1 due to imprecision: ver of anaemia in the control	n: these trials and the over vide variance of point estin any cause in the control g ese trials and the overall n trol group of one trial from ry small sample included i groups was between 0.07 ignificant statistical hetero	all meta-analysis are u mates observed among groups was between 0.0 neta-analysis are under n Ghana was 0.6 episod n this analysis and is ur and 0.67 episodes per c	nderpowered t the 9 trials in t 6 and 0.63 epis powered to de es per child per ilikely to detec hild per year.	his meta-analysis. odes per child per ye tect a difference or to year. differences or prove	o prove equivalence. equivalence.
Downgraded b and had no effe Downgraded b Downgraded b Downgraded b The incidence Downgraded by The incidence Downgraded by Summary of f	y 1 for serious imprecision ct. / 1 due to inconsistency: v of hospital admissions for y 1 due to imprecision: th of parasitaemia in the con / 1 due to imprecision: ver of anaemia in the control / 1 due to inconsistency: s indings 2. 'Summary	n: these trials and the over vide variance of point estin any cause in the control g ese trials and the overall n trol group of one trial from ry small sample included i groups was between 0.07 ignificant statistical hetero	rall meta-analysis are u mates observed among groups was between 0.0 neta-analysis are under n Ghana was 0.6 episod n this analysis and is ur and 0.67 episodes per o ogeneity observed in th	nderpowered t the 9 trials in t 6 and 0.63 epis powered to de es per child per nlikely to detect hild per year. is meta-analys	his meta-analysis. odes per child per ye tect a difference or to year. differences or prove is (I ² statistic = 67%, I	ear. 9 prove equivalence. 9 equivalence.
Downgraded b and had no effe Downgraded by The incidence Downgraded by The incidence of Downgraded by The incidence Downgraded by Summary of f Intermittent Patient or po Setting: areas Intervention:	y 1 for serious imprecision ct. / 1 due to inconsistency: v of hospital admissions for y 1 due to imprecision: th of parasitaemia in the con / 1 due to imprecision: ver of anaemia in the control / 1 due to inconsistency: s indings 2. 'Summary preventive treatment in pulation: malaria in infan with moderate to high m	n: these trials and the over vide variance of point estin any cause in the control g ese trials and the overall n trol group of one trial from any small sample included i groups was between 0.07 ignificant statistical hetero of findings' table 2 infants (IPTi) with AQ-AS	all meta-analysis are u mates observed among groups was between 0.0 neta-analysis are under n Ghana was 0.6 episode n this analysis and is ur and 0.67 episodes per o ogeneity observed in th	nderpowered t the 9 trials in t 6 and 0.63 epis powered to de es per child per likely to detec: hild per year. is meta-analys	his meta-analysis. odes per child per ye tect a difference or to year. differences or prove is (I ² statistic = 67%, I	ear. 9 prove equivalence. 9 equivalence.
Downgraded b and had no effe Downgraded by The incidence Downgraded by The incidence of Downgraded by The incidence Downgraded by Summary of f Intermittent Patient or po Setting: areas Intervention:	y 1 for serious imprecision ct. / 1 due to inconsistency: v of hospital admissions for y 1 due to imprecision: th of parasitaemia in the con / 1 due to imprecision: ver of anaemia in the control / 1 due to inconsistency: s indings 2. 'Summary preventive treatment in pulation: malaria in infan with moderate to high m IPTi-AQ-AS	n: these trials and the over vide variance of point estin r any cause in the control g ese trials and the overall n trol group of one trial from ry small sample included i groups was between 0.07 ignificant statistical hetero of findings' table 2 infants (IPTi) with AQ-AS ts alaria transmission (Marcl effects* (95% CI)	all meta-analysis are u mates observed among groups was between 0.0 neta-analysis are under of Ghana was 0.6 episodo n this analysis and is ur and 0.67 episodes per c ogeneity observed in th 5 compared to placebo n 2004 to March 2008; K	nderpowered t the 9 trials in t 6 and 0.63 epis powered to de es per child per likely to detect hild per year. is meta-analys o or no IPTi for enya)	his meta-analysis. odes per child per ye tect a difference or to year. differences or prove is (I ² statistic = 67%, I	ear. 9 prove equivalence. 9 equivalence.

	Clinical malaria	133 episodes per 100 infants per year ^a	100 episodes per 100 infants per year (81 to 125)	Rate ratio 0.75 (0.61 to 0.94)	547 (1 trial)	⊕⊕⊕⊝ MODERATE ^b due to imprecision	IPTi-AQ-AS probably reduces the risk of clini- cal malaria compared to placebo or no IPTi
	Severe malar- a	-	-	-	-	-	Not reported
	All-cause mor- cality	36 per 1000	43 per 1000 (21 to 91)	Risk ratio 1.21 (0.58 to 2.55)	684 (1 trial)	⊕⊕⊕⊝ MODERATE ^b due to imprecision	IPTi-AQ-AS probably makes little or no differ- ence to the risk of death compared to place- bo or no IPTi
1	Hospital ad- nission for any reason	65 episodes per 100 infants per year ^c	64 episodes per 100 in- fants per year (49 to 83)	Rate ratio 0.98 (0.76 to 1.27)	684 (1 trial)	⊕⊕⊕⊙ MODERATE ^b due to imprecision	IPTi-AQ-AS probably makes little or no differ- ence to the risk of hospital admission com- pared to placebo or no IPTi
	Parasitaemia	-	-	-	-	-	Not reported
	Anaemia	30 infants per 1000 infants ^d	23 per 100 infants (159 to 336)	Rate ratio 0.77 (0.53 to 1.12)	684 (1 trial)	⊕⊕⊕⊝ MODERATE ^b due to imprecision	IPTi-AQ-AS probably makes little or no dif- ference to the risk of anaemia compared to placebo or no IPTi

*The risk in the intervention group (and its 95% CI) is based on the assumed risk in the comparison group and the relative effect of the intervention (and its 95% CI).

Abbreviations: CI: confidence interval; IPT: intermittent preventive treatment: IPTi: intermittent preventive treatment in infants; AQ-AS: amodiaquine-artesunate

GRADE Working Group grades of evidence

High certainty: further research is very unlikely to change our confidence in the estimate of effect.

Moderate certainty: further research is likely to have an important impact on our confidence in the estimate of effect and may change the estimate.

Low certainty: further research is very likely to have an important impact on our confidence in the estimate of effect and is likely to change the estimate.

Very low certainty: we are very uncertain about the estimate.

^aThe incidence of malaria in the control group was 1.33 episodes per child per year (Odhiambo 2010 KEN).

^bDowngraded by 1 due to imprecision: CIs include potential for important harm and benefit.

^cThe incidence of hospital admissions for any cause in the control group was 0.65 episodes per child per year (Odhiambo 2010 KEN).

^dThe incidence of anaemia in the control group 0.3 episodes per child per year (Odhiambo 2010 KEN).

Summary of findings 3. 'Summary of findings' table 3

Intermittent preventive treatment in infants (IPTi) with DHAP compared to placebo or no IPTi for malaria in infants



Trusted evide Informed deci Better health.

6

Patient or population: malaria in infants Setting: areas with moderate to high malaria transmission (June 2010 to September 2013; Uganda) Intervention: IPTi-DHAP Comparison: placebo or no IPTi

Outcomes	Anticipated absolute	effects [*] (95% CI)	Relative effect (95% CI)	Number of participants	Certainty of the evidence	Comments
	Risk with placebo or no IPTi	Risk with IPTi-DHAP	((studies)	(GRADE)	
Clinical malaria	641 episodes per 100 infants per year ^a	269 episodes per 100 in- fants per year (211 to 346)	Rate ratio 0.42 (0.33 to 0.54)	147 (1 trial)	⊕⊕⊕⊝ MODERATE ^b due to imprecision	IPTi-DHAP probably reduces the risk of clinical malaria compared to placebo or no IPTi
Severe malar- ia	29 episodes per 1000 infants per year ^c	37 episodes per 1000 in- fants per year (8 to 173)	Rate ratio 1.29 (0.28 to 5.98)	147 (1 trial)	⊕⊕⊕⊝ MODERATE ^b due to imprecision	IPTi-DHAP probably makes little or no difference to the risk of severe malaria compared to placebo or no IPTi
All-cause mor- tality	20 per 1000	3 per 1000 (0 to 83)	Risk ratio 0.17 (0.01 to 4.06)	147 (1 trial)	⊕⊕⊝⊝ LOW ^{b,d} due to imprecision	IPTi-DHAP may make little or no differ- ence to the risk of death compared to placebo or no IPTi
Hospital ad- mission for any reason	58 episodes per 1000 infants per year ^e	92 episodes per 1000 in- fants per year (27 to 314)	Rate ratio 1.58 (0.46 to 5.42)	147 (1 trial)	⊕⊕⊝⊝ LOW ^{b,d} due to imprecision	IPTi-DHAP may make little or no differ- ence to the risk of hospital admission compared to placebo or no IPTi
Parasitaemia	The prevalence in the I the control group (P <	PTi-DHAP group was 3% con 0.001)	npared to 11% in	147 (1 trial)	⊕⊕⊕⊝ MODERATE ^b due to imprecision	IPTi-DHAP probably reduces the risk of parasitaemia compared to placebo or no IPTi
Anaemia	The prevalence in the l control group (3% vers	PTi-DHAP group was half the us 6%; P = 0.04)	e prevalence in the	147 (1 trial)	⊕⊕⊕⊝ MODERATE ^b due to imprecision	IPTi-DHAP probably reduces the risk of anaemia compared to placebo or no IP- Ti

*The risk in the intervention group (and its 95% CI) is based on the assumed risk in the comparison group and the relative effect of the intervention (and its 95% CI). Abbreviations: CI: confidence interval; IPT: intermittent preventive treatment: IPTi: intermittent preventive treatment in infants; DHAP: dihydroartemisinin-piperaquine

GRADE Working Group grades of evidence

High certainty: further research is very unlikely to change our confidence in the estimate of effect.

Moderate certainty: further research is likely to have an important impact on our confidence in the estimate of effect and may change the estimate.



Copyright © 2019 The Authors. Cochrane Database of Systematic Reviews published by John Wiley & Sons, Ltd. on behalf of The Cochrane Collaboration.

Intermittent preventive treatment for malaria in infants (Review)

Low certainty: further research is very likely to have an important impact on our confidence in the estimate of effect and is likely to change the estimate. Very low certainty: we are very uncertain about the estimate.

^{*a*}The incidence of malaria in the control group was 6.41 episodes per child per year (Bigira 2014 UGA). ^bDowngraded by 1 due to imprecision: very few infants contributed to this analysis. ^cThe incidence of severe malaria in the control group was 0.029 episodes per child per year (Bigira 2014 UGA).

^dDowngraded by 1 due to imprecision: CIs include potential for important harm and benefit.

eThe incidence of hospital admission in the control group was 0.058 episodes per child per year (Bigira 2014 UGA).

Summary of findings 4. 'Summary of findings' table 4

Intermittent preventive treatment in infants (IPTi) with SP-AS compared to placebo or no IPTi for malaria in infants

Patient or population: malaria in infants

Setting: areas with moderate to high malaria transmission (March 2004 to March 2008; Kenya)

Intervention: IPTi-SP-AS

Comparison: placebo or no IPTi

Outcomes	Anticipated absolute effects [*] (95% CI)		Relative effect (95% CI)	Number of participants	Certainty of the evidence	Comments
	Risk with placebo or no IPTi	Risk with IPTi-SP-AS		(studies)	(GRADE)	
Clinical malaria	133 episodes per 100 infants per year ^a	104 episodes per 100 in- fants per year (82 to 129)	Rate ratio 0.78 (0.62 to 0.97)	676 (1 trial)	⊕⊕⊕⊕ HIGH	IPTi-SP-AS reduces the risk of clinical malar- ia compared to placebo or no IPTi
Severe malar- ia	-	-	-	-	-	Not reported
All-cause mor- tality	36 per 1000	30 per 1000 (13 to 67)	Risk ratio 0.83 (0.36 to 1.89)	676 (1 trial)	⊕⊕⊕⊝ MODERATE ^b due to impreci- sion	IPTi-SP-AS probably makes little or no dif- ference to the risk of death compared to placebo or no IPTi
Hospital ad- mission for any reason	65 episodes per 100 infants per year ^c	60 episodes per 100 in- fants per year (462 to 780)	Rate ratio 0.92 (0.71 to 1.20)	676 (1 trial)	⊕⊕⊕⊙ MODERATE ^b due to impreci- sion	IPTi-SP-AS probably makes little or no dif- ference to the risk of hospital admission compared to placebo or no IPTi
Parasitaemia	-	-	-	-	-	Not reported

Cochrane Database of Systematic Reviews

œ

Intermittent preventive treatment for malaria in infants (Review) Copyright © 2019 The Authors. Cochrane Database of Systematic Reviews published by John Wiley & Sons, Ltd. on behalf of The Cochrane Collaboration.

Intermittent preve		nts ^d	22 per 100 infants per year (15 to 32)	Rate ratio 0.72 (0.49 to 1.07)	676 (1 trial)	⊕⊕⊕⊝ MODERATE ^b due to impreci- sion	IPTi-SP-AS probably makes little or no dif- ference to the risk of anaemia compared to placebo or no IPTi
--------------------	--	------------------	--	-----------------------------------	------------------	--	---

*The risk in the intervention group (and its 95% CI) is based on the assumed risk in the comparison group and the relative effect of the intervention (and its 95% CI). Abbreviations: CI: confidence interval; IPT: intermittent preventive treatment: IPTi: intermittent preventive treatment in infants; SP-AS: sulfadoxine-pyrimethamine-artesunate

GRADE Working Group grades of evidence

High certainty: further research is very unlikely to change our confidence in the estimate of effect. Moderate certainty: further research is likely to have an important impact on our confidence in the estimate of effect and may change the estimate. Low certainty: further research is very likely to have an important impact on our confidence in the estimate of effect and is likely to change the estimate. Very low certainty: we are very uncertain about the estimate.

^aThe incidence of malaria in the control group was 1.33 episodes per child per year (Odhiambo 2010 KEN).

^bDowngraded by 1 for imprecision: CIs include potential for important harm and benefit.

^cThe incidence of hospital admissions for any cause in the control group was 0.65 episodes per child per year (Odhiambo 2010 KEN).

^dThe incidence of anaemia in the control group 0.3 episodes per child per year (Odhiambo 2010 KEN).

ochrane ibrary



BACKGROUND

Description of the condition

Malaria is caused by infection with the Plasmodium parasite, which is transmitted to humans through the bite of infected female Anopheles mosquitoes. In the human body, the parasites multiply in the liver and then infect red blood cells. Malaria can also be transmitted from a mother to her unborn baby (congenitally) and through blood transfusions. Five Plasmodium species are known to cause this disease in humans. Plasmodium falciparum is the most common worldwide, and is responsible for almost all severe disease cases and deaths (WHO 2018). People visiting or living in areas where malaria transmission is prevalent are at risk of malaria infection; children and pregnant women living in malaria-endemic areas are particularly at risk. People who are infected with Plasmodium parasites may show no sign of illness (asymptomatic malaria), or may develop symptoms such as fever, chills, weakness, and headache (symptomatic malaria). The severity of malaria infection varies from mild (uncomplicated) to life-threatening (severe). People with severe malaria may experience severe anaemia, convulsions, unconsciousness, and in some cases can die. Severe malaria is more likely to occur in people with low or no immunity to malaria (Gilles 2000). Children living in malaria-endemic areas have relatively less acquired immunity to malaria. In 2017, 61% of global cases of malaria were in children under five years of age, most of whom were residing in sub-Saharan Africa (WHO 2018).

Description of the intervention

Malaria control efforts have been aimed towards reduction of illness and death from *Plasmodium* infection. The World Health Organization (WHO) global malaria control strategy combines preventive interventions (for example, use of long-lasting insecticide-treated nets (LLINs), and indoor residual spraying) with early diagnosis and appropriate treatment of symptomatic people with artemisinin-based combination therapy (ACT) (WHO 2018). Intermittent preventive treatment (IPT) is one of the interventions recommended for malaria prevention in vulnerable and at-risk groups (infants, children, and pregnant women) (WHO 2004; WHO 2010; WHO 2012).

IPT is defined as "the administration of a full therapeutic course of an antimalarial or antimalarial combination to a selected target population at specified times without determining whether or not the subject is infected" (Greenwood 2010). IPT in infants (IPTi) is a full therapeutic course of antimalarial medicine delivered to infants through routine immunization services, regardless of whether the child is infected with malaria or not. The WHO recommends IPTi with sulfadoxine-pyrimethamine (SP) in areas with moderate-to-high malaria transmission in sub-Saharan Africa where the prevalence of the pfdhps-540E allele of the *P falciparum* parasite is less than 50% (WHO 2010; WHO 2011). Administration of IPTi is aimed at reducing the risk of clinical malaria, anaemia, and severe malaria in the first year of life. Treatment is given three times during the first year of life at approximately 10 weeks, 14 weeks, and nine months of age, which corresponds to the routine vaccination schedule of the Expanded Programme on Immunization (EPI) (WHO 2011).

IPTi was proposed as an alternative to prophylaxis because of concerns that the latter may impair the acquisition of natural

immunity to malaria in infants, making them more vulnerable to severe malaria after prophylaxis is discontinued when they are older (Greenwood 2004; Otoo 1988; WHO 1993). There are also concerns that the widespread use of antimalarial drugs for prophylaxis in infants could increase the resistance of the Plasmodium parasites to these drugs (Alexander 2007; WHO 1990; WHO 1993). Further concerns about chemoprophylaxis include the feasibility and sustainability of the intervention. While the mechanism of IPTi may not be clear, available data does suggest the post-treatment prophylaxis (longer-acting drugs) is an important component in areas of high transmission where reinfection is likely. Studies that have tried IPTi with shorter-acting drugs have not achieved as good a preventive effect. It is unclear whether it is by the intermittent clearance of existing Plasmodium infections or the post-treatment prophylactic effect of long-acting drugs (White 2005). There is also the 'leaky vaccine' hypothesis that a partially effective drug combined with high LLIN coverage may lead to attenuated blood-stage infections, enabling immunity to develop without leading to clinical disease. This may increase subclinical infection and promote protection in infants, as has been demonstrated in one study (Pombo 2002). The duration of protection from IPTi is limited to periods when the drug has not been eliminated from the body, typically about 1 to 2 months after drug administration (Cairns 2010).

Since 2009, when the policy recommendations were made, only Chad has adopted IPTi as national policy (WHO 2015). However, as of 2015 no countries have reported implementation of an IPTi policy (WHO 2018). This may be due to concerns about dosage and administration to young infants, a limited understanding of the baseline prevalence of molecular markers of anti-folate resistance. The research capacity to obtain and monitor relevant resistance data is often inadequate in endemic countries of sub-Saharan Africa. The complexity of the IPTi policy may have also affected the uptake. Moreover, an increase in P falciparum resistance to SP in sub-Saharan Africa may have also confounded the cost-effectiveness assessments upon which the policy recommendations for IPTi were based. This has raised concerns for policy makers at country level on the effectiveness of implementing IPTi on a public health scale. However, alternative drugs are being investigated for IPTi. Some of the alternatives studied include single-drug regimens (such as amodiaquine, mefloquine) and artemisinin-based combination drug regimens (such as amodiaquine-artesunate, SP-artesunate, SP-amodiaquine).

How the intervention might work

The effects of IPTi may be mediated through chemoprophylaxis (White 2005). The terminal elimination half-lives of sulfadoxine and pyrimethamine in infants has been shown to be about nine days and 16 days respectively (Salman 2011). The effects wane over time, hence the need for intermittent repeat doses. SP may be useful for IPTi because this drug combination is readily available, relatively affordable, and well-tolerated in both adults and children. Moreover, it is already recommended for IPT in pregnancy (WHO 2004). The long half-life of SP and alternative drugs used for IPTi produces a prolonged prophylactic effect. In addition, SP can be administered as a single dose, which is easier to directly observe at health facilities. Also, IPTi is associated with more limited drug exposure than in chemoprophylaxis. Thus the effect of IPTi on the spread of resistance and impairment

Intermittent preventive treatment for malaria in infants (Review)

Copyright © 2019 The Authors. Cochrane Database of Systematic Reviews published by John Wiley & Sons, Ltd. on behalf of The Cochrane Collaboration.

chrane

Trusted evidence. Informed decisions. Better health.

of immunity development might also be lower. Furthermore, logistical challenges of intervention delivery are almost eliminated by administering IPTi at time points that fit the schedule of routine vaccinations through the WHO EPI.

Why it is important to do this review

Earlier versions of this systematic review addressed the broader question of the effectiveness of chemoprevention (including prophylaxis and IPT) against malaria in preschool children living in malaria-endemic communities (Meremikwu 2002; Meremikwu 2005; Meremikwu 2008). A previous Cochrane Review documented the evidence for IPT in children (IPTc) (Meremikwu 2012). Although there is a meta-analysis on IPTi (Aponte 2009), there have been additional studies since its publication. Moreover, these additional studies have evaluated the protective efficacy of alternative drugs for use as IPTi. This Cochrane Review summarizes the updated evidence to inform public health practice and policy.

OBJECTIVES

To evaluate the effects of intermittent preventive treatment (IPT) with antimalarial drugs to prevent malaria in infants living in malaria-endemic areas.

METHODS

Criteria for considering studies for this review

Types of studies

Randomized controlled trials (RCTs). The randomization unit could be the individual participant or a cluster, such as a household.

Types of participants

Children aged below 12 months living in an area where malaria was endemic with moderate-to-high perennial transmission. Children with unknown infection status (that is, it is unknown whether each child was infected or uninfected) or known infection status were eligible. We excluded trials that, at enrolment, included children aged \geq 12 months and only anaemic participants.

Types of interventions

Intervention

IPTi

Control

• Placebo or no treatment

We included trials that allocated an additional intervention (such as insecticide-treated nets or iron supplementation) to both the intervention and control group provided the additional intervention was the same for each group. We included trials that compared one drug with another under the IPTi platform.

Types of outcome measures

Primary outcomes

Clinical malaria (fever plus asexual parasitaemia)

Intermittent preventive treatment for malaria in infants (Review)

Secondary outcomes

• Severe malaria (as defined by WHO 2000)

- All-cause mortality
- Hospital admission for any reason
- Parasitaemia
- Anaemia (< 8 g/dL)
- Change in haemoglobin (or haematocrit) ٠

Adverse events

- · Serious adverse effects
- Other adverse events, that occur within the follow-up time of the trial

Search methods for identification of studies

Electronic searches

We searched the following databases using the search terms and strategy described in Appendix 1: the Cochrane Infectious Diseases Group Specialized Register; the Cochrane Central Register of Controlled Trials (CENTRAL) on the Cochrane Library, Issue 12, 2018; MEDLINE (PubMed; 1966 to 3 December 2018); Embase (OVID; 1980 to 3 December 2018); and LILACS (Bireme; 1982 to 3 December 2018). We also searched the metaRegister of Controlled Trials (mRCT; www.isrctn.com/) and the World Health Organization International Clinical Trials Registry Platform (WHO ICTRP) portal (www.who.int/ictrp/en/) using 'malaria', 'infant*', 'intermittent', 'prevent*' and 'IPT' as search terms.

Searching other resources

Reference lists

We also checked the reference lists of all studies identified by the

Data collection and analysis

Selection of studies

Review author EE and researcher Obiamaka Okafo (OO) independently screened the results of the literature search for potentially relevant trials by title and abstract. We coded articles as either 'retrieve' if articles potentially fulfilled the inclusion criteria or if it was unclear whether the article fulfilled the inclusion criteria or not; or 'do not retrieve' for articles that did not fulfil the inclusion criteria. We obtained the full-text reports of potentially relevant trials. We independently applied the inclusion criteria to the full reports using an eligibility form and scrutinized publications to ensure we included each trial in the review only once. Any disagreements were resolved through discussion with either MM or CO, and when necessary by consulting a member of the Cochrane Infectious Diseases Group (CIDG) editorial team. We listed the excluded studies and the reasons for their exclusion in the 'Characteristics of excluded studies' table. We illustrated the study selection process in a PRISMA study flow diagram.

Data extraction and management

Two review authors (CO and EE) independently extracted data using a specifically developed piloted data extraction form. We resolved disagreements through discussion among all review

We attempted to identify all relevant trials regardless of language or publication status (published, in press, and in progress).

Databases

above methods.

Copyright © 2019 The Authors. Cochrane Database of Systematic Reviews published by John Wiley & Sons, Ltd. on behalf of The Cochrane Collaboration.

Cochrane Database of Systematic Reviews



authors. We contacted the corresponding publication author in the case of unclear information or missing data.

For each outcome, we aimed to extract the number of participants randomized and the number analysed in each treatment group. For dichotomous outcomes, we recorded the number of participants experiencing the event and the number assessed in each treatment group. For continuous outcomes, we extracted arithmetic means and standard deviations for each treatment group, together with the numbers assessed in each group. For outcomes reported as count data, we extracted the total number of episodes as well as the total time at risk.

For trials that randomized clusters, we recorded the number of clusters in the trial, the average size of clusters, and the randomization unit (for example, household or institution). We attempted to document details about adjustment for clustering or other covariates. When reported, we recorded the estimates of the intracluster correlation (ICC) coefficient for each outcome. If the trials' analyses adjusted for clustering, we extracted the treatment effect and a corresponding measure of variability.

Assessment of risk of bias in included studies

Two review authors (EE and CO) independently assessed the risk of bias in each included trial using a 'Risk of bias' form. We resolved any disagreements by discussion between the review authors.

For trials that randomized individuals, we assessed six components: generation of the randomization sequence, allocation concealment, blinding, incomplete outcome data, selective outcome reporting, and other biases (such as early termination of the trial). For trials that randomized clusters, we assessed additional components, namely, recruitment bias, baseline imbalances, loss of clusters, incorrect analysis, and comparability with trials that randomized individuals.

We made judgements of either 'yes', 'no', or 'unclear' to indicate a low, high, or unclear risk of bias. We presented the results of the assessment in a 'Risk of bias' graph, 'Risk of bias' tables, and a 'Risk of bias' summary.

Measures of treatment effect

We used the risk ratio (RR) to summarize dichotomous outcomes, reported the mean difference for continuous outcomes, and used the rate ratio for count outcomes. We presented all measures of effect with 95% confidence intervals (CIs). For time-to-event data presented as Kaplan-Meier curves in trial reports, we calculated Peto hazard ratios. We extracted protective efficacy values and their 95% CIs and when an included trial did not report this data, we calculated these values from the RR or rate ratio with its 95% CI.

Unit of analysis issues

If the original trial analyses did not adjust for clustering, we adjusted the results for clustering by multiplying the standard errors of the treatment effect by the square root of the design effect. We calculated the design effect as 1+(m-1)*ICC where 'm' is the average cluster size and ICC is the ICC coefficient.

Dealing with missing data

We aimed to perform the analysis according to the intention-totreat (ITT) principle (all randomized participants analysed in the groups to which they were originally assigned). However, when there was loss to follow-up, we employed a complete-case analysis, such that, we excluded from the analysis participants for whom no outcome was reported. This analysis assumed that the participants for whom an outcome was available were representative of the originally randomized participants.

Assessment of heterogeneity

We assessed statistical heterogeneity between subgroups by visually inspecting the forest plots for overlapping Cls, applying the Chi² test (where a P value < 0.10 is considered statistically significant), and by using the l² statistic (with values > 40% representing moderate heterogeneity, > 60% substantial heterogeneity, and > 80% considerable heterogeneity).

Assessment of reporting biases

We planned to construct funnel plots to look for evidence of publication bias. However, the number of trials in each metaanalysis were insufficient to make this informative.

Data synthesis

We analysed the data using Review Manager 5 (RevMan 5) (Review Manager 2014). In the first instance, we applied a fixed-effect metaanalysis. However, if we detected moderate heterogeneity but still considered it appropriate to combine the trials, we used a randomeffects approach. Where heterogeneity was very high such that meta-analysis was inappropriate, we displayed the results in forest plots or tables but did not combine the results.

We stratified the analyses by when the outcome was measured (during intervention and post-intervention follow-up). We placed cluster-RCTs that adjusted effects for clustering in the same forest plots as trials that randomized individual participants. Also, we included footnotes in forest plots to identify cluster-RCTs. We tabulated the results from non-adjusted cluster-RCTs. We used generic inverse variance meta-analysis.

Certainty of the evidence

We assessed the certainty of the evidence using the GRADE approach (Guyatt 2008). We presented the main results of the review alongside the certainty of the evidence in the 'Summary of findings' tables. We appraised the certainty of evidence for each outcome against five criteria: risk of bias (an appraisal of the overall risk of bias for trials contributing to the outcome), consistency (an evaluation of explained and unexplained heterogeneity), directness (an appraisal of how directly the included trials address the review question), precision (an assessment of the statistical precision of the result), and publication bias (an assessment of the risk of publication bias). Where we identified deficiencies that were sufficient to decrease our confidence in the estimates of effect, we downgraded the certainty of evidence for RCTs from 'high' to either 'moderate', 'low', or 'very low' and explained our reasons for doing so. We used the GRADEpro GDT software, GRADEpro 2014, to import data from RevMan 5 (Review Manager 2014). We have presented 'Summary of findings' tables only for SP and the three drug combinations that are feasible for use as IPTi, given WHO recommendations regarding the use of monotherapy.

Intermittent preventive treatment for malaria in infants (Review)



Subgroup analysis and investigation of heterogeneity

It was not feasible to undertake subgroup analyses by the length of follow-up as data were insufficient. There was still insufficient information available on the levels of parasite resistance to SP in the included trials.

Sensitivity analysis

We conducted a sensitivity analysis to investigate the robustness of the results to the risk of bias components by including only trials that concealed the allocation adequately and had low incomplete outcome data (less than 10%). We also excluded cluster-randomized trials that were at high or unclear risk of bias for one of the additional cluster-specific risk of bias components.

RESULTS

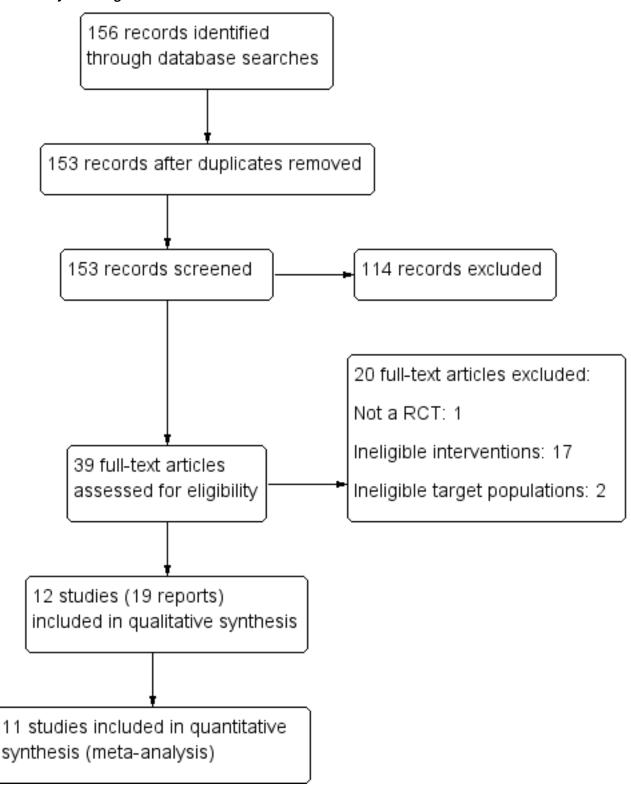
Description of studies

Results of the search

We conducted the literature search up to 3 December 2018. Searches of various databases yielded 153 records to be screened, after we deleted duplicates. Of these, we found that 114 were irrelevant to the review after screening by title/abstract. We obtained full texts of the remaining 39 studies. Of these, 12 studies (three cluster-RCTs and nine RCTs) described in 19 articles met our inclusion criteria (Figure 1). We reported reasons for excluding studies in the 'Characteristics of excluded studies' table.



Figure 1. Study flow diagram



Included studies

See the 'Characteristics of included studies' section for details of the included trials. We included 12 RCTs that enrolled 17,530 infants. Three of the included RCTs had a cluster-randomized trial design (Armstrong Schellenberg 2010 TZA; Chandramohan 2005 GHA; Dicko 2012 MLI), and the remaining nine RCTs randomized individuals.



Location

The included trials were all conducted in Africa where *P falciparum* is predominant: four in Tanzania, three in Ghana, and one trial each in Gabon, Kenya, Mali, Mozambique, and Uganda. We have attached a three letter country code to each trial ID to aid forest plot interpretation.

Trial design

Nine trials randomized individuals, while three trials randomized clusters (household units of families living in a compound or villages in subdistricts). All three cluster-RCTs adjusted for design effect and reported the average cluster size. Armstrong Schellenberg 2010 TZA adjusted for clustering in the analysis but did not provide the intra-cluster correlation coefficient (ICC) value. Chandramohan 2005 GHA adjusted for design effect using a random-effects model (REM) to allow for intra-cluster correlation and other covariates (sex and urban-rural residence). We obtained ICC values for Chandramohan 2005 GHA as follows: clinical malaria (ICC = 0.075), all-cause hospital admissions (ICC = 0.000), haematocrit less than 24% (that is, severe anaemia; ICC = 0.006), and all-cause death (ICC = 0.000).

Interventions

All included trials were conducted between 1999 and 2013. Nine trials compared IPT to placebo, while the remaining three trials had no IPT as the control arm (Armstrong Schellenberg 2010 TZA; Bigira 2014 UGA; Dicko 2012 MLI). Ten trials co-administered IPT with routine EPI vaccinations (Armstrong Schellenberg 2010 TZA; Chandramohan 2005 GHA; Dicko 2012 MLI; Gosling 2009 TZA; Kobbe 2007 GHA; Macete 2006 MOZ; Massaga 2003 TZA; Mockenhaupt 2007 GHA; Odhiambo 2010 KEN; Schellenberg 2001 TZA). Two trials administered iron to all enrolled infants (Chandramohan 2005 GHA; Schellenberg 2001 TZA). Nine trials administered IPT with sulfadoxine-pyrimethamine (SP) (Armstrong Schellenberg 2010 TZA; Chandramohan 2005 GHA; Dicko 2012 MLI; Gosling 2009 TZA; Grobusch 2007 GAB; Kobbe 2007 GHA; Macete 2006 MOZ; Mockenhaupt 2007 GHA; Schellenberg 2001 TZA). Alternative drug combinations to SP evaluated in the included trials were amodiaquine (AQ) (Massaga 2003 TZA), chlorproguanil-dapsone (CD) (Gosling 2009 TZA; Odhiambo 2010 KEN), dihydroartemisininpiperaquine (DHAP) (Bigira 2014 UGA), and mefloquine (MQ) (Gosling 2009 TZA). One trial evaluated drug combinations that included SP; SP+ artesunate (AS) (Odhiambo 2010 KEN). Another drug combination evaluated was AQ+AS (Odhiambo 2010 KEN).

The length of follow-up was until 24 months of age in eight trials (Bigira 2014 UGA; Chandramohan 2005 GHA; Gosling 2009 TZA; Grobusch 2007 GAB; Kobbe 2007 GHA; Mockenhaupt 2007 GHA; Odhiambo 2010 KEN; Schellenberg 2001 TZA). In the remaining four trials infants were followed-up after the discontinuation of the intervention up to a maximum of 18 months of age (Armstrong Schellenberg 2010 TZA; Dicko 2012 MLI; Macete 2006 MOZ; Massaga 2003 TZA).

Outcome measures

Eleven trials reported on the outcome all-cause mortality death (Bigira 2014 UGA; Chandramohan 2005 GHA; Dicko 2012 MLI; Gosling 2009 TZA; Grobusch 2007 GAB; Kobbe 2007 GHA; Macete 2006 MOZ; Massaga 2003 TZA; Mockenhaupt 2007 GHA; Odhiambo 2010 KEN; Schellenberg 2001 TZA). Dicko 2012 MLI and Armstrong Schellenberg 2010 TZA were the only trials that did not report anaemia and clinical malaria respectively. Only two trials reported severe malaria (Bigira 2014 UGA; Macete 2006 MOZ). Ten trials reported hospital admissions during the intervention period (Armstrong Schellenberg 2010 TZA; Bigira 2014 UGA; Chandramohan 2005 GHA; Gosling 2009 TZA; Kobbe 2007 GHA; Macete 2006 MOZ; Massaga 2003 TZA; Mockenhaupt 2007 GHA; Odhiambo 2010 KEN; Schellenberg 2001 TZA). Three trials reported changes in haemoglobin (Armstrong Schellenberg 2010 TZA; Chandramohan 2005 GHA; Grobusch 2007 GAB). Four trials reported asymptomatic parasitaemia (Armstrong Schellenberg 2010 TZA; Bigira 2014 UGA; Macete 2006 MOZ; Mockenhaupt 2007 GHA). Nine trials reported on adverse events (Armstrong Schellenberg 2010 TZA; Bigira 2014 UGA; Chandramohan 2005 GHA; Grobusch 2007 GAB; Kobbe 2007 GHA; Macete 2006 MOZ; Massaga 2003 TZA; Odhiambo 2010 KEN; Schellenberg 2001 TZA).

We have listed the outcome definitions that the included trials used in Table 1. Other outcomes reported by trials that we did not include in this Cochrane Review were all-cause hospital attendance (Armstrong Schellenberg 2010 TZA; Schellenberg 2001 TZA); serological responses to EPI vaccines (Macete 2006 MOZ; Schellenberg 2001 TZA); and aspartate transaminase (AST), creatinine, and white blood cell counts (Grobusch 2007 GAB).

Excluded studies

The 'Characteristics of excluded studies' summarizes the reasons why we excluded studies. We excluded the 20 studies (20 reported papers) for the following reasons:

- the intervention was intermittent preventive treatment in children (IPTc) (13 studies: Bojang 2010; Cissé 2006; Dicko 2008; Dicko 2011a; Dicko 2011b; Glinz 2015; Konaté 2011a; Konaté 2011b; Kweku 2008; Liljander 2010; Sesay 2011; Tagbor 2011; Tine 2011);
- the intervention studied was chemoprophylaxis and not IPTi (4 studies: Greenwood 1988; Lemnge 1997; Menendez 1997; Wolde 1994);
- the study was conducted outside sub-Saharan Africa where IPTi is recommended (Senn 2012);
- IPT was given to participants post-discharge following recovery from malarial anaemia (Phiri 2012);
- the study was a meta-analysis (Aponte 2009).

Risk of bias in included studies

See Figure 2 and Figure 3 for a summary of the 'Risk of bias' assessments. We have presented further details in the 'Characteristics of included studies' tables.

Intermittent preventive treatment for malaria in infants (Review)

Copyright © 2019 The Authors. Cochrane Database of Systematic Reviews published by John Wiley & Sons, Ltd. on behalf of The Cochrane Collaboration.

Figure 2. 'Risk of bias' summary: review authors' judgements about each 'Risk of bias' item for each included trial


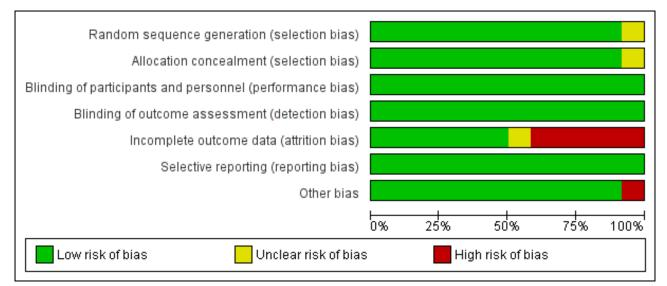


Figure 3. 'Risk of bias' graph: review authors' judgements about each 'Risk of bias' item presented as percentages across all included trials



Allocation

Eleven trials were at low risk of bias regarding the generation of allocation sequence. One trial, Dicko 2012 MLI, was at unclear risk of bias because the trial authors did not provide enough information to permit us to make a judgement. Eleven trials were at low risk of bias regarding allocation concealment and the remaining trial, Dicko 2012 MLI, was at unclear risk of bias as the trial authors provided insufficient information to make a judgement.

Blinding

In all included trials, investigators and participants were unaware of treatment allocation. This was achieved by the use of clusters, the use of personnel not involved in patient care to perform treatment allocation, and the use of centrally coded drugs and placebos.

Incomplete outcome data

Six trials reported outcome data for at least 90% of randomized participants and were at low risk of bias regarding incomplete outcome data (Bigira 2014 UGA; Dicko 2012 MLI; Macete 2006 MOZ; Mockenhaupt 2007 GHA; Odhiambo 2010 KEN; Schellenberg 2001 TZA). Another five trials reported over 10% attrition in either one or both trial arms (Chandramohan 2005 GHA; Gosling 2009 TZA; Grobusch 2007 GAB; Kobbe 2007 GHA; Massaga 2003 TZA). One trial, Armstrong Schellenberg 2010 TZA, was at unclear risk of bias because different participants were surveyed at baseline and follow-up.

Selective reporting

We did not detect any evidence of selective outcome reporting in any of the included trials.

Other potential sources of bias

We did not identify any other sources of bias for the individually RCTs. However, for the cluster-RCTs, we considered recruitment bias, baseline imbalances, incorrect analyses, their comparability with individually RCTs, and the loss of clusters. We considered Armstrong Schellenberg 2010 TZA and Chandramohan 2005 GHA to be at low risk of bias for all of these additional sources of bias. However, we rated Dicko 2012 MLI as at high risk because of the high risk of recruitment bias, baseline imbalances, and incorrect analyses. Also, the trial authors did not provide any information on the loss of clusters.

Effects of interventions

See: Summary of findings for the main comparison 'Summary of findings' table 1; Summary of findings 2 'Summary of findings' table 2; Summary of findings 3 'Summary of findings' table 3; Summary of findings 4 'Summary of findings' table 4

IPTi versus placebo or no IPTi

Clinical malaria

Sulfadoxine-pyrimethamine

IPTi with SP at that time probably reduced the risk of clinical malaria (rate ratio 0.79, 95% Cl 0.74 to 0.85; 8 trials, 8774 participants; Analysis 1.1). There was low statistical heterogeneity as indicated by an I^2 statistic value of 4%. Sensitivity analysis, which excluded cluster-randomized trials and studies at high risk of selection bias, did not considerably change the summary effect estimate (rate ratio 0.79, 95% Cl 0.71 to 0.87; 4 trials, 3551 participants; Analysis 2.1).

Artemisinin-combination therapy

IPTi with AQ-AS probably reduces the risk of clinical malaria (rate ratio 0.75, 95% CI 0.61 to 0.94; 1 trial, 547 participants; Analysis 1.1). IPTi with DHAP probably reduces the risk of clinical malaria (rate ratio 0.42, 95% CI 0.33 to 0.54; 1 trial, 147 participants; Analysis 1.1). We downgraded the certainty of the evidence by one level due to imprecision (very few infants contributed to the analysis).

IPTi with SP-AS reduces the risk of clinical malaria (rate ratio 0.78, 95% CI 0.62 to 0.97; 1 trial, 676 participants; Analysis 1.1).

Intermittent preventive treatment for malaria in infants (Review)



Monotherapy

IPTi with amodiaquine may have reduced the risk of clinical malaria episodes at the time (rate ratio 0.35, 95% CI 0.22 to 0.56; 1 trial, 146 participants; Analysis 1.1).

IPTi with mefloquine resulted in a large reduction in the risk of clinical malaria (rate ratio 0.62, 95% CI 0.44 to 0.88; 1 trial, 480 participants; Analysis 1.1).

Severe malaria

Sulfadoxine-pyrimethamine

IPTi with SP may have made little or no difference on the risk of severe malaria (rate ratio 0.92, 95% CI 0.47 to 1.81; 2 trials, 1347 participants; Analysis 1.2). Another trial also found no difference in the risk of severe malaria (Macete 2006 MOZ; see Table 2). However, the sample size was too small to detect or exclude clinically important differences.

Artemisinin-combination therapy

IPTi with DHAP probably has little or no effect on the risk of severe malaria (rate ratio 1.29, 95% CI 0.28 to 5.98; 1 trial, 147 participants; Analysis 1.2). We downgraded the certainty of evidence by one level due to imprecision (very few infants contributed to the analysis). No studies that evaluated IPTI with SP-AS or AQ-AS reported on this outcome.

Monotherapy

No studies that evaluated IPTI with AQ or MQ reported on this outcome.

All-cause mortality

Sulfadoxine-pyrimethamine

IPTi with SP probably made little or no difference to the risk of allcause mortality (risk ratio (RR) 0.93, 0.74 to 1.15; 9 trials, 14,588 participants; Analysis 1.3). Sensitivity analysis did not considerably change the summary effect estimate (RR 0.91, 95% CI 0.60 to 1.37; 4 trials, 3551 participants; Analysis 2.3).

Artemisinin-combination therapy

IPTi with AQ-AS probably does not reduce the risk of all-cause mortality (RR 1.21, 95% CI 0.58 to 2.55; 1 trial, 684 participants; Analysis 1.3). We downgraded the certainty of the evidence by one level due to imprecision (the CI included potential for important harm and benefit).

IPTi with DHAP may not reduce the risk of all-cause mortality (RR 0.17, 95% CI 0.01 to 4.06; 1 trial, 147 participants; Analysis 1.3). We downgraded the certainty of evidence by two levels due to imprecision (very few infants contributed to the analysis and the CI included potential for important harm and benefit).

IPTi with SP-AS probably has little or no effect on all-cause mortality (risk ratio 0.83, 95% CI 0.36 to 1.89; 1 trial, 676 participants; Analysis 1.3). We downgraded the certainty of the evidence by one level due to imprecision (the CI included potential for important harm and benefit).

Monotherapy

The evidence suggests IPTi with mefloquine may have resulted in little to no difference in all-cause mortality (risk ratio 0.33, 95% CI 0.06 to 1.97; 1 trial, 480 participants; Analysis 1.3).

However, IPTi with amodiaquine may not have reduced the risk of all-cause mortality (risk ratio 1.30, 95% CI 0.30 to 5.59; 1 trial, 146 participants; Analysis 1.3).

Hospital admission for any reason

Sulfadoxine-pyrimethamine

IPTi probably reduced the risk of hospital admission for any reason (rate ratio 0.85, 95% CI 0.78 to 0.93; 7 trials, 7486 participants; Analysis 1.4). Moderate levels of statistical heterogeneity were observed (I^2 statistic = 53%). Sensitivity analysis did not significantly change the summary effect estimate (rate ratio 0.78, 95% CI 0.68 to 0.88; 4 trials, 3551 participants; Analysis 2.4).

Artemisinin-combination therapy

IPTi with AQ-AS probably does not reduce the risk of hospital admission for any reason (rate ratio 0.98, 95% CI 0.76 to 1.27; 1 trial, 684 participants; Analysis 1.4) .We downgraded the certainty of the evidence by one level due to imprecision (the CI included potential for important harm and benefit).

IPTi with DHAP may not reduce the risk of hospital admission for any reason (rate ratio 1.58, 95% Cl 0.46 to 5.42; 1 trial, 147 participants; Analysis 1.4). We downgraded the certainty of evidence by two levels due to imprecision (very few infants contributed to the analysis and the CI included potential for important harm and benefit).

IPTi with SP-AS probably has little or no effect on hospital admission for any reason (rate ratio 0.92, 95% CI 0.71 to 1.20; 1 trial, 676 participants; Analysis 1.4). We downgraded the certainty of the evidence by one level due to imprecision (the CI included potential for important harm and benefit).

Monotherapy

IPTi with amodiaquine may have reduced the risk of hospital admission for any reason (rate ratio 0.40, 95% CI 0.21 to 0.77; 1 trial, 146 participants; Analysis 1.4).

IPTi with mefloquine may not have reduced the risk of hospital admission for any reason (rate ratio 0.98, 95% CI 0.73 to 1.31; 1 trial, 480 participants; Analysis 1.4).

Parasitaemia

Sulfadoxine-pyrimethamine

IPTi with SP probably reduced the risk of asymptomatic parasitaemia among infants (rate ratio 0.66, 95% CI 0.56 to 0.79; 1 trial, 1200 participants; Analysis 1.5).

Artemisinin-combination therapy

One study evaluated IPTi with DHAP but did not contribute data to the meta-analysis. This study showed that IPTi with DHAP probably reduces the risk of parasitaemia (prevalence of 3% compared to 11% in the control group P < 0.001; Table 2). We downgraded the certainty of evidence by one level due to imprecision (very few infants contributed to the analysis).

Intermittent preventive treatment for malaria in infants (Review)



No studies that evaluated IPTi with AQ-AS or SP-AS reported on this outcome.

Monotherapy

No studies that evaluated IPTi with AQ or MQ reported this outcome.

Anaemia

Sulfadoxine-pyrimethamine

IPTi with SP probably reduced the risk of anaemia in infants (rate ratio 0.82, 95% CI 0.68 to 0.98; 6 trials, 7438 participants; Analysis 1.6). Sensitivity analysis did not considerably change the summary effect estimate (rate ratio 0.77, 95% CI 0.62 to 0.95; 3 trials, 3404 participants; Analysis 2.2). One trial, Armstrong Schellenberg 2010 TZA, reported mild (Hb < 11 g/dL) and severe (Hb < 8 g/dL) anaemia. The trial authors reported a significantly lower risk of mild anaemia in the IPTi group (277/346, 80%) compared to controls (241/274, 88%). The risk of severe anaemia was also lower in the IPTi group compared to controls (12% versus 16%) as shown in Table 2. There was no overall difference in mean haemoglobin levels between infants in the IPTi and control groups (mean difference -0.03, 95% CI -0.43 to 0.36; 3 trials, 4295 participants; Analysis 1.7).

Artemisinin-combination therapy

IPTi with AQ-AS probably does not reduce the risk of anaemia (rate ratio 0.77, 95% CI 0.53 to 1.12; 1 trial, 684 participants; Analysis 1.6). We downgraded the certainty of the evidence by one level due to imprecision (the CI included potential for important harm and benefit). Similarly, the risk of moderate to severe anaemia was lower in the IPTi with DHAP group compared to controls (3% versus 6%), as shown in Table 2. We downgraded the certainty of evidence by two levels due to imprecision (very few infants contributed to the analysis and the CI included potential for important harm and benefit).

We found that IPTi with SP-AS probably has little or no effect on anaemia (rate ratio 0.72, 95% CI 0.49 to 1.07; 1 trial, 676 participants; Analysis 1.6). We downgraded the certainty of the evidence by one level due to imprecision (the CI included potential for important harm and benefit).

Monotherapy

IPTi with amodiaquine may have reduced the risk of anaemia (rate ratio 0.29, 95% CI 0.13 to 0.63; 1 trial, 146 participants; Analysis 1.6).

IPTi with mefloquine may not have reduced the risk of anaemia (rate ratio 1.06, 95% CI 0.78 to 1.44; 1 trial, 480 participants; Analysis 1.6).

Change in haemoglobin (or haematocrit)

Sulfadoxine-pyrimethamine

There was no overall difference in mean haemoglobin levels between infants in the IPTi and control groups (mean difference -0.03, 95% CI -0.43 to 0.36; 3 trials, 4295 participants; Analysis 1.7). No other studies were found that reported this outcome.

Post-intervention follow-up effects

We evaluated post-intervention follow-up effects of IPTi to determine if the effects were sustained beyond the intervention period. We found no evidence of an effect of IPTi on the risk Cochrane Database of Systematic Reviews

of clinical malaria (Analysis 3.1), risk of death from any cause (Analysis 3.2), in the period after the discontinuation of the intervention. Similarly, IPTi had no effect on the risk of hospital admission (Analysis 3.3) and the risk of anaemia (Analysis 3.4) in the period after the discontinuation of the intervention. This lack of a sustained effect of IPTi in the period after the discontinuation of the intervention of the intervention was consistent across all medicines.

Adverse events

Adverse events reported by trial authors were Stevens-Johnson syndrome, fever, loss of appetite, weakness, skin reactions, gastrointestinal, and respiratory events. One trial, Bigira 2014 UGA, reported elevated enzyme levels and raised levels of platelets and white blood cells. These adverse events were associated with SP and DHAP. The adverse events reported are shown in Analysis 4.1, Analysis 4.2, and Table 3.

DISCUSSION

See 'Summary of findings' tables 1 to 4 (Summary of findings for the main comparison; Summary of findings 2, Summary of findings 3 and Summary of findings 4). We have presented results for the review outcomes under three headings: sulfadoxinepyrimethamine (SP), artemisinin-combination therapy (ACT), and monotherapy.

Summary of main results

We included 12 trials (19,098 participants) that were conducted in Africa.

IPTi with sulfadoxine-pyrimethamine (SP) versus placebo or no IPTi

These trials suggest that at the time, IPTi with SP probably reduced the risk of clinical malaria episodes, hospital admissions, and anaemia (moderate-certainty evidence). IPTi with SP probably made little or no difference to the risk of asymptomatic parasitaemia and all-cause mortality (moderatecertainty evidence). Also IPTi with SP may have made little or no difference to the risk of severe malaria (low-certainty evidence).

IPTi with artemisinin combination treatments (ACTs) versus placebo or no IPTi

IPTi with amodiaquine plus artesunate probably reduces the risk of clinical malaria (moderate-certainty evidence). However, IPTi with amodiaquine plus artesunate probably does not reduce the risk of all-cause mortality, hospital admission for any reason, and anaemia (moderate-certainty evidence).

IPTi with dihydroartemisinin-piperaquine (DHAP) probably reduces the risk of clinical malaria, anaemia, and parasitaemia (moderatecertainty evidence). However, IPTi with DHAP probably makes little or no difference to the risk of severe malaria (moderate-certainty evidence) and may not reduce the risk of all-cause mortality and hospital admission for any reason (low-certainty evidence).

IPTi with SP plus artesunate reduces the risk of clinical malaria (high-certainty evidence). However, IPTi with SP plus artesunate probably does not reduce the risk of all-cause mortality, hospital admission for any reason, and anaemia (moderate-certainty evidence). Severe malaria and parasitaemia were not reported for IPTi with SP plus artesunate.

Intermittent preventive treatment for malaria in infants (Review)

Copyright © 2019 The Authors. Cochrane Database of Systematic Reviews published by John Wiley & Sons, Ltd. on behalf of The Cochrane Collaboration.

Post-intervention follow-up effects

IPTi did not have sustained effects in the post-intervention followup period. There was no apparent effect of IPTi on the risk of clinical malaria, all-cause mortality, hospital admission for any reason, and anaemia.

Overall completeness and applicability of evidence

This Cochrane Review included trials from several countries in East and West Africa where *P falciparum* malaria is predominant. IPTi is a policy recommendation for sub-Saharan Africa, and thus it would be reasonable to generalize these findings to all sub-Saharan countries of Africa with moderate-to-high malaria transmission. We included all published studies that evaluated IPTi in sub-Saharan Africa with the currently recommended drug SP and alternative medicines. We found no ongoing studies. However, most included trials were not adequately powered to detect clinical differences for several outcomes.

Levels of parasite drug resistance to SP across Africa have increased and have led most countries to abandon SP as a monotherapy in first-line treatment. This has raised questions regarding the efficacy of SP in the prevention of malaria given this increasing parasite resistance levels. However, SP has a proven safety profile, is lowcost. Moreover, studies in pregnant women have demonstrated that SP could still be effective even in the presence of high levels of SP resistance (Desai 2015; Likwela 2012).

IPTi with SP probably reduced the risk of clinical malaria episodes, anaemia, and hospital admissions for any reason in infants. The artemisinin-based combination medicines evaluated for use as IPTi appear to have demonstrated a better protective effect against clinical malaria. Albeit from a few trials that enrolled a small number of infants. However, although the review shows that IPTi with SP probably had a protective effect against clinical malaria, hospital admission, and anaemia; the finding is based on trials conducted over a 14-year period. A close look at the meta-analysis shows an attenuation of the effect of IPTi-SP over time with the most recent trials showing no effect.

Current levels of SP resistance in Africa, suggest that the period over which SP remains useful as the drug of choice for IPTi may be very limited. The current World Health Organization (WHO) recommendations on IPTi with SP recommend a \geq 50% cut-off of dhps 540E gene mutation in the population as a benchmark for discouraging IPTi-SP use. From a programmatic perspective, this portends additional challenges and a constant need to monitor SP molecular markers of resistance. Some of the antimalarial drug combination options evaluated for use as IPTi include some artemisinin-combination therapy formulations currently included in national malaria treatment policies as first-line treatment for uncomplicated falciparum malaria.

The WHO recommendation advises against treating a patient who has malaria using the same drug they were using for prophylaxis. This is to minimize the risk of overdosing and also to prolong the usefulness of the drugs reserved for treatment of uncomplicated malaria. Now, most countries are on artemether-lumefantrine as first-line treatment of uncomplicated malaria. There are also many trials that have used DHAP for mass drug administration. Seasonal malaria chemoprevention (SMC) now uses artesunateamodiaquine for children aged 3 to 59 months in the Sahel subregion. Thus, artemether-lumefantrine and DHAP may not be appropriate for use as IPTi in countries where their components are part of the first-line treatment of uncomplicated malaria. Also, in areas where malaria transmission is intense, it may be judicious to restrict ACTs for the treatment of cases, and not overexpose the drug for prophylactic purposes given the limited number of ACTs currently available. Also, Bigira 2014 UGA reported a low adherence to DHAP which may be related to the three-day course of treatment. There have also been reports of the emergence of piperaquine-resistant *P falciparum* infections in Southeast Asia (Amaratunga 2016). This calls to question the suitability of DHAP as a potential candidate for use as IPTi.

Certainty of the evidence

The included trials were generally well-conducted with adequate methods for random sequence generation, allocation concealment, and blinding. There was also no evidence of selective reporting in the included studies.

For IPTi with SP, we have moderate certainty that the intervention probably reduced the risk of clinical malaria, anaemia, and hospital admission for any reason. As described above, for anaemia we downgraded the certainty of the evidence for inconsistency due to statistically significant heterogeneity observed. For clinical malaria and hospital admission for any reason, we downgraded the certainty to moderate for 'imprecision', as the trials were underpowered to exclude the possibility of small but clinically important effects. For the findings of no effect on parasitaemia and death from any cause, we downgraded the certainty to moderate as a result of 'imprecision' (small sample size) and inconsistency (wide variation in the size of the effect) respectively. For severe malaria, the finding of no effect was downgraded to low certainty for reasons also related to inconsistency and 'imprecision'.

Potential biases in the review process

We only included peer-reviewed and published clinical trials in this review. We also searched clinical trial registers and found no ongoing studies. It is very unlikely that we missed papers that were unpublished. We did not identify any potential biases in the review process. We included three cluster-RCTs. However, only two reported that they took account of the cluster randomization. Intraclass correlation coefficients (ICCs) were available for one trial (Chandramohan 2005 GHA), and the other trial reported adjusting for clustering in the sample size determination (Dicko 2012 MLI). However, we did not include the third cluster-RCT, which did not provide details, in the meta-analyses (Armstrong Schellenberg 2010 TZA).

Agreements and disagreements with other studies or reviews

The conclusions of this Cochrane Review are consistent with a previously published meta-analysis of trials that evaluated IPT in African infants (Aponte 2009). This meta-analysis, like our review, found that IPTi had a substantial protective effect against clinical malaria, anaemia, and hospital admissions. Both reviews also did not find significant effects of IPTi on all-cause mortality.

The main difference between the previous meta-analysis (Aponte 2009), and this Cochrane Review is that we included clinical trials that evaluated other antimalarial drug combination options used as IPTi in this Cochrane Review. We found ACT options had substantial protective effect against clinical malaria.

Intermittent preventive treatment for malaria in infants (Review) Copyright © 2019 The Authors. Cochrane Database of Systematic Reviews published by John Wiley & Sons, Ltd. on behalf of The Cochrane Collaboration.



AUTHORS' CONCLUSIONS

Implications for practice

On the basis of the more recently conducted trials that showed no effect of IPTi with SP, the prospects for the continued use of SP as IPTi are limited. This is likely due to widespread resistance to SP. Several antimalarial drug combination options have been evaluated and show high levels of effectiveness. IPTi with other antimalarial drug combination options may reduce the risk of clinical malaria and asymptomatic parasitaemia. However, as long as SP remains the drug of choice for IPTi, resistance monitoring should be integrated into relevant epidemiological studies and surveillance programmes within national malaria control programmes in sub-Saharan Africa.

Implications for research

The evidence for the benefit of IPTi with SP is mainly from trials conducted up to 10 years ago. Questions remain regarding the efficacy of SP in the prevention of malaria in the face of widespread parasite resistance especially with the emergence of mutant *P falciparum* isolates carrying sulfadoxine resistance associated A437G and K540E mutations in the *Pfdhps* gene across West Africa. Concerns also remain about the potential for IPTi to increase the carriage and spread of drug-resistant *P falciparum* parasites.

There are a few trials that evaluated other drug combination options for use as IPTi with some evidence of effectiveness (Bigira

2014 UGA; Gosling 2009 TZA; Massaga 2003 TZA; Odhiambo 2010 KEN). However, larger adequately powered trials are needed to provide more robust evidence for or against IPTi. Additional trials would most likely improve our confidence in the effect estimates for the effectiveness of IPTi. Also, as more trials evaluate alternative drug options for IPTi, subgroup analyses based on the type of antimalarial drug would become more robust and informative.

Future studies should investigate the efficacy, safety, operational feasibility, and cost-effectiveness of IPTi with multi-day antimalarial drugs in a programmatic setting.

ACKNOWLEDGEMENTS

The Academic Editor of this review is Dr Joseph Okebe.

The editorial base of the Cochrane Infectious Diseases Group is funded by UK aid from the UK government for the benefit of lowand middle-income countries (project number 300342-104). The views expressed do not necessarily reflect the UK government's official policies.

The review was supported by the Research, Evidence, and Development Initiative (READ-It) (project number 300342-104). The review author team was supported by the grant previous to READ-It (Grant: 5242).

This Cochrane Review is dedicated to the memory of our wonderful colleague, Ms Obiamaka Okafo, who passed away in 2019.

REFERENCES

References to studies included in this review

Armstrong Schellenberg 2010 TZA {published data only}

* Armstrong Schellenberg JRM, Shirima K, Maokola W, Manzi F, Mrisho M, Mushi A, et al. Community effectiveness of intermittent preventive treatment for infants (IPTi) in rural southern Tanzania. *American Journal of Tropical Medicine and Hygiene* 2010;**82**(5):772-81.

Schellenberg JRM, Maokola W, Shirima K, Manzi F, Mrisho M, Mushi A, et al. Cluster-randomized study of intermittent preventive treatment for malaria in infants (IPTi) in southern Tanzania: evaluation of impact on survival. *Malaria Journal* 2011;**10**:387.

Willey BA, Armstrong Schellenberg JR, Maokola W, Shirima K, Chemba M, Mshinda H, et al. Evaluating the effectiveness of IPTi on malaria using routine health information from sentinel health centres in southern Tanzania. *Malaria Journal* 2011;**10**:41.

Bigira 2014 UGA {published data only}

* Bigira V, Kapisi J, Clark TD, Kinara S, Mwangwa F, Muhindo MK, et al. Protective efficacy and safety of three antimalarial regimens for the prevention of malaria in young Ugandan children: a randomised controlled trial. *PLOS Medicine* 2014;**11**(8):e1001689.

Kamya MR, Kapisi J, Bigira V, Clark TD, Kinara S, Mwangwa F, et al. Efficacy and safety of three regimens for the prevention of malaria in young HIV-exposed Ugandan children: a randomized controlled trial. *AIDS* 2014;**28**(18):2701-9.

Kapisi J, Bigira V, Clark T, Kinara S, Mwangwa F, Achan J, et al. Efficacy and safety of artemether-lumefantrine for the treatment of uncomplicated malaria in the setting of three different chemopreventive regimens. *Malaria Journal* 2015;**14**:53.

Sundell K, Jagannathan P, Huang L, Bigira V, Kapisi J, Kakuru MM, et al. Variable piperaquine exposure significantly impacts protective efficacy of monthly dihydroartemisininpiperaquine for the prevention of malaria in Ugandan children. *Malaria Journal* 2015;**14**:368.

Chandramohan 2005 GHA {published data only}

Chandramohan D, Owusu-Agyei S, Carneiro I, Awine T, Amponsa-Achiano K, Mensah N, et al. Cluster randomised trial of intermittent preventive treatment for malaria in infants in area of high, seasonal transmission in Ghana. *BMJ* 2005;**331**(7519):727-33.

Dicko 2012 MLI {published data only}

Dicko A, Konare M, Traore D, Testa J, Salamon R, Doumbo O, et al. The implementation of malaria intermittent preventive trialtreatment with sulphadoxine-pyrimethamine in infants reduced all-cause mortality in the district of Kolokani, Mali: results from a cluster randomized control trial. *Malaria Journal* 2012;**11**:73.

Gosling 2009 TZA {published data only}

Gosling RD, Gesase S, Mosha JF, Carneiro I, Hashim R, Lemnge M, et al. Protective efficacy and safety of three antimalarial regimens for intermittent preventive treatment for malaria in infants: a randomised, double-blind, placebocontrolled trial. *Lancet* 2009;**374**(9700):1521-32.

Grobusch 2007 GAB {published data only}

Grobusch MP, Lell B, Schwarz NG, Gabor J, Dornemann J, Potschke M, et al. Intermittent preventive treatment against malaria in infants in Gabon - a randomized, double-blind, placebo-controlled trial. *Journal of Infectious Diseases* 2007;**196**(11):1595-602.

Kobbe 2007 GHA {published data only}

* Kobbe R, Kreuzberg C, Adjei S, Thompson B, Langefeld I, Thompson PA, et al. A randomized controlled trial of extended intermittent preventive antimalarial treatment in infants. *Journal of Infectious Diseases* 2007;**45**(1):16-25.

Marks F, von Kalckreuth V, Kobbe R, Adjei S, Adjei O, Horstmann RD, et al. Parasitological rebound effect and emergence of pyrimethamine resistance in Plasmodium falciparum after single-dose sulfadoxine-pyrimethamine. *Journal of Infectious Diseases* 2005;**192**(11):1962-5.

Macete 2006 MOZ {published data only}

Macete E, Aide P, Aponte JJ, Sanz S, Mandomando I, Espasa M, et al. Intermittent preventive treatment for malaria control administered at the time of routine vaccination in Mozambican infants: a randomized, placebo-controlled trial. *Journal of Infectious Diseases* 2006;**194**(3):276-85.

Massaga 2003 TZA {published data only}

Massaga JJ, Kitua AY, Lemnge MM, Akida JA, Malle LN, Rønn AM, et al. Effect of intermittent treatment with amodiaquine on anaemia and malarial fevers in infants in Tanzania: a randomised placebo-controlled trial. *Lancet* 2003;**361**(9372):1853-60.

Mockenhaupt 2007 GHA {published data only}

Mockenhaupt FP, Reither K, Zanger P, Roepcke F, Danquah I, Saad E, et al. Intermittent preventive treatment in infants as a means of malaria control: a randomized, double-blind, placebocontrolled trial in northern Ghana. *Antimicrobial Agents and Chemotherapy* 2007;**51**(9):3273-81.

Odhiambo 2010 KEN {published data only}

Odhiambo FO, Hamel MJ, Williamson J, Lindblade K, ter Kuile FO, Peterson E, et al. Intermittent preventive treatment in infants for the prevention of malaria in rural Western Kenya: a randomized, double-blind placebo-controlled trial. *PLOS One* 2010;**5**(4):e10016.

Schellenberg 2001 TZA {published data only}

Schellenberg D, Menendez C, Aponte JJ, Kahigwa E, Tanner M, Mshinda H, et al. Intermittent preventive antimalarial treatment for Tanzanian infants: follow-up to age 2 years of a randomised, placebo-controlled trial. *Lancet* 2005;**365**(9469):1481-3.

Intermittent preventive treatment for malaria in infants (Review)



* Schellenberg D, Menendez C, Kahigwa E, Aponte J, Vidal J, Tanner M, et al. Intermittent treatment for malaria and anaemia control at time of routine vaccinations in Tanzanian infants: a randomised, placebo-controlled trial. *Lancet* 2001;**357**(9267):1471-7.

References to studies excluded from this review

Aponte 2009 {published data only}

Aponte JJ, Schellenberg D, Egan A, Breckenridge A, Carneiro I, Critchley J, et al. Efficacy and safety of intermittent preventive treatment with sulfadoxine-pyrimethamine for malaria in African infants: a pooled analysis of six randomised, placebocontrolled trials. *Lancet* 2009;**374**(9700):1533-42.

Bojang 2010 {published data only}

Bojang K, Akor F, Bittaye O, Conway D, Bottomley C, Milligan P, et al. A randomized trial to compare the safety, tolerability and efficacy of three drug combinations for intermittent preventive treatment in children. *PLOS One* 2010;**5**(6):e11225.

Cissé 2006 {published data only}

Cissé B, Sokhna C, Boulanger D, Milet J, Bâ el H, Richardson K, et al. Seasonal intermittent preventive treatment with artesunate and sulfadoxine-pyrimethamine for prevention of malaria in Senegalese children: a randomised, placebocontrolled, double-blind trial. *Lancet* 2006;**367**(9511):659-67.

Dicko 2008 {published data only}

Dicko A, Sagara I, Sissoko MS, Guindo O, Diallo AI, Kone M, et al. Impact of intermittent preventive treatment with sulphadoxinepyrimethamine targeting the transmission season on the incidence of clinical malaria in children in Mali. *Malaria Journal* 2008;**7**:123.

Dicko 2011a {published data only}

Dicko A, Diallo AI, Tembine I, Dicko Y, Dara N, Sidibe Y, et al. Intermittent preventive treatment of malaria provides substantial protection against malaria in children already protected by an insecticide-treated bednet in Mali: a randomised, double-blind, placebo-controlled trial. *PLOS Medicine* 2011;**8**(2):e1000407.

Dicko 2011b {published data only}

Dicko A, Barry A, Dicko M, Diallo AI, Tembine I, Dicko Y, et al. Malaria morbidity in children in the year after they had received intermittent preventive treatment of malaria in Mali: a randomized control trial. *PLOS One* 2011;**6**(8):e23390.

Glinz 2015 {published data only}

Glinz D, Hurrell RF, Ouattara M, Zimmermann MB, Brittenham GM, Adiossan LG, et al. The effect of iron-fortified complementary food and intermittent preventive treatment of malaria on anaemia in 12- to 36-month-old children: a clusterrandomised controlled trial. *Malaria Journal* 2015;**14**:347.

Greenwood 1988 {published data only}

Greenwood BM, Greenwood AM, Bradley AK, Snow RW, Byass P, Hayes RJ, et al. Comparison of two strategies for control of malaria within a primary health care programme in the Gambia. *Lancet* 1988;**1**(8595):1121-7.

Konaté 2011a {published data only}

Konaté AT, Yaro JB, Ouédraogo AZ, Diarra A, Gansané A, Soulama I, et al. Intermittent preventive treatment of malaria provides substantial protection against malaria in children already protected by an insecticide-treated bednet in Burkina Faso: a randomised, double-blind, placebo-controlled trial. *PLOS Medicine* 2011;**8**(2):e1000408.

Konaté 2011b {published data only}

Konaté AT, Yaro JB, Ouédraogo AZ, Diarra A, Gansané A, Soulama I, et al. Morbidity from malaria in children in the year after they had received intermittent preventive treatment of malaria: a randomised trial. *PLOS One* 2011;**6**(8):e23391.

Kweku 2008 {published data only}

Kweku M, Liu D, Adjuik M, Binka F, Seidu M, Greenwood B, et al. Seasonal intermittent preventive treatment for the prevention of anaemia and malaria in Ghanaian children: a randomized, placebo controlled trial. *PLOS One* 2008;**3**(12):e4000.

Lemnge 1997 {published data only}

Lemnge MM, Msangeni HA, Rønn AM, Salum FM, Jakobsen PH, Mhina JI, et al. Maloprim malaria prophylaxis in children living in a holoendemic village in north-eastern Tanzania. *Transactions of the Royal Society of Tropical Medicine and Hygiene* 1997;**91**(1):68-73.

Liljander 2010 {published data only}

Liljander A, Chandramohan D, Kweku M, Olsson D, Montgomery SM, Greenwood B, et al. Influences of intermittent preventive treatment and persistent multiclonal Plasmodium falciparum infections on clinical malaria risk. *PLOS One* 2010;**5**(10):e13649.

Menendez 1997 {published data only}

Menendez C, Kahigwa E, Hirt R, Vounatsou P, Aponte JJ, Font F, et al. Randomised placebo-controlled trial of iron supplementation and malaria chemoprophylaxis for prevention of severe anaemia and malaria in Tanzanian infants. *Lancet* 1997;**350**(9081):844-50.

Phiri 2012 {published data only}

Phiri K, Esan M, van Hensbroek MB, Khairallah C, Faragher B, ter Kuile FO. Intermittent preventive therapy for malaria with monthly artemether-lumefantrine for the post-discharge management of severe anaemia in children aged 4-59 months in southern Malawi: a multicentre, randomised, placebo-controlled trial. *Lancet Infectious Diseases* 2012;**12**(3):191-200.

Senn 2012 {published data only}

Senn N, Rarau P, Stanisic DI, Robinson L, Barnadas C, Manong D, et al. Intermittent preventive treatment for malaria in Papua New Guinean infants exposed to Plasmodium falciparum and P. vivax: a randomized controlled trial. *PLOS Medicine* 2012;**9**(3):e1001195. [DOI: 10.1371/journal.pmed.1001195]

Sesay 2011 {published data only}

Sesay S, Milligan P, Touray E, Sowe M, Webb EL, Greenwood BM, et al. A trial of intermittent preventive treatment and homebased management of malaria in a rural area of The Gambia. *Malaria Journal* 2011;**10**:2.

Intermittent preventive treatment for malaria in infants (Review)



Tagbor 2011 {published data only}

Tagbor H, Cairns M, Nakwa E, Browne E, Sarkodie B, Counihan H, et al. The clinical impact of combining intermittent preventive treatment with home management of malaria in children aged below 5 years: cluster randomised trial. *Tropical Medicine & International Health* 2011;**16**(3):280-9.

Tine 2011 {published data only}

Tine RC, Faye B, Ndour CT, Ndiaye JL, Ndiaye M, Bassene C, et al. Impact of combining intermittent preventive treatment with home management of malaria in children less than 10 years in a rural area of Senegal: a cluster randomized trial. *Malaria Journal* 2011;**10**:358.

Wolde 1994 {published data only}

Wolde B, Pickering J, Wotton K. Chloroquine chemoprophylaxis in children during peak transmission period in Ethopia. *Journal* of Tropical Medicine and Hygiene 1994;**97**(4):215-8.

Additional references

Alexander 2007

Alexander N, Sutherland C, Roper C, Cissé B, Schellenberg D. Modelling the impact of intermittent preventive treatment for malaria on selection pressure for drug resistance. *Malaria Journal* 2007;**6**:9.

Amaratunga 2016

Amaratunga C, Lim P, Suon S, Sreng S, Mao S, Sopha C, et al. Dihydroartemisinin-piperaquine resistance in Plasmodium falciparum malaria in Cambodia: a multisite prospective cohort study. *Lancet Infect Diseases* 2016;**16**(3):357-65.

Cairns 2010

Cairns M, Gosling R, Carneiro I, Gesase S, Mosha JF, Hashim R, et al. Duration of protection against clinical malaria provided by three regimens of intermittent preventive treatment in Tanzanian infants. *PLOS One* 2010;**5**(3):e9467. [DOI: 10.1371/journal.pone.0009467]

Desai 2015

Desai M, Gutman J, L'lanziva A, Otieno K, Juma E, Kariuki S, et al. Intermittent screening and treatment or intermittent preventive treatment with dihydroartemisinin–piperaquine versus intermittent preventive treatment with sulfadoxine– pyrimethamine for the control of malaria during pregnancy in western Kenya: an open-label, three-group, randomised controlled superiority trial. *Lancet* 2015;**386**(10012):2507-19.

Gilles 2000

Gilles HM. Management of Severe Malaria: a Practical Handbook. 2nd Edition. Geneva: World Health Organization, 2000.

GRADEpro 2014 [Computer program]

McMaster University (developed by Evidence Prime). GRADEpro GDT. Version accessed 1 October 2016. Hamilton (ON): McMaster University (developed by Evidence Prime), 2014.

Greenwood 2004

Greenwood B. The use of anti-malarial drugs to prevent malaria in the population of malaria-endemic areas. *American Journal of Tropical Medicine and Hygiene* 2004;**70**(1):1-7.

Greenwood 2010

Greenwood B. Anti-malarial drugs and the prevention of malaria in the population of malaria endemic areas. *Malaria Journal* 2010;**9**(Suppl 3):S2.

Guyatt 2008

Guyatt GH, Oxman AD, Vist GE, Kunz R, Falck-Ytter Y, Alonso-Coello P, et al. GRADE: an emerging consensus on rating quality of evidence and strength of recommendations. *BMJ* 2008;**336**(7650):924-6.

Lefebvre 2011

Lefebvre C, Manheimer E, Glanville J. Chapter 6: Searching for studies. In: Higgins JPT, Green S, editor(s). Cochrane Handbook for Systematic Reviews of Interventions Version 5.1.0 (updated March 2011). The Cochrane Collaboration, 2011. Available from www.handbook.cochrane.org.

Likwela 2012

Likwela JL, D'Alessandro U, Lokwa BL, Meuris S, Dramaix MW. Sulfadoxine-pyrimethamine resistance and intermittent preventive treatment during pregnancy: a retrospective analysis of birth weight data in the Democratic Republic of Congo (DRC). *Tropical Medicine & International Health* 2012;**17**(3):322-9.

Otoo 1988

Otoo LN, Snow RW, Menon A, Byass P, Greenwood BM. Immunity to malaria in young Gambian children after a two-year period of chemoprophylaxis. *Transactions of the Royal Society of Tropical Medicine and Hygiene* 1988;**82**(1):59-65.

Pombo 2002

Pombo DJ, Lawrence G, Hirunpetcharat C, Rzepczyk C, Bryden M, Cloonan N, et al. Immunity to malaria after administration of ultra-low doses of red cells infected with Plasmodium falciparum. *Lancet* 2002;**360**(9333):610-7.

Review Manager 2014 [Computer program]

Nordic Cochrane Centre, The Cochrane Collaboration. Review Manager 5 (RevMan 5). Version 5.3. Copenhagen: Nordic Cochrane Centre, The Cochrane Collaboration, 2014.

Salman 2011

Salman S, Griffin S, Kose K, Pitus N, Winmai J, Moore B, et al. Pharmacokinetic properties of conventional and double-dose sulfadoxine-pyrimethamine given as intermittent preventive treatment in infancy. *Antimicrobial Agents and Chemotherapy* 2011;**55**(4):1693-700.

White 2005

White NJ. Intermittent presumptive treatment for malaria. *PLOS Medicine* 2005;**2**(1):e3. [DOI: 10.1371/journal.pmed.0020003]

Intermittent preventive treatment for malaria in infants (Review)



WHO 1990

World Health Organization Scientific Group on the Chemotherapy of Malaria. Practical chemotherapy of malaria: report of a WHO scientific group [meeting held in Geneva from 5 to 12 June 1989]. World Health Organization Technical Report Series; no. 805. Geneva: World Health Organization, 1990.

WHO 1993

World Health Organization Study Group on the Implementation of the Global Plan of Action for Malaria Control. Implementation of the global malaria control strategy: report of a WHO Study Group on the Implementation of the Global Plan of Action for Malaria Control 1993-2000 [meeting held in Geneva from 8 to 12 February 1993]. WHO Technical Report Series; no. 839. Geneva: World Health Organization, 1993.

WHO 2000

World Health Organization. Severe falciparum malaria. *Transactions of the Royal Society of Tropical Medicine and Hygiene* 2000;**94**(Suppl 1):1-90.

WHO 2004

World Health Organization. A strategic framework for malaria prevention and control during pregnancy in the African region. WHO Regional Office for Africa, Brazzaville, Democratic Republic of Congo. Report AFR/MAL/04/01. 2004. www.who.int/malaria/ publications/atoz/afr_mal_04_01/en/ (accessed 3 January 2015).

WHO 2010

World Health Organization. WHO policy recommendation on Intermittent preventive treatment during infancy with sulfadoxine-pyrimethamine (SP-IPTi) for Plasmodium falciparum malaria control in Africa. March 2010. www.who.int/ malaria/news/WHO_policy_recommendation_IPTi_032010.pdf (accessed 27 February 2014).

WHO 2011

World Health Organization. Intermittent preventive treatment for infants using sulfadoxine-pyrimethamine (SP-IPTi) for malaria control in Africa: Implementation field guide. 2011. http://whqlibdoc.who.int/hq/2011/WHO_IVB_11.07_eng.pdf? ua=1 (accessed 23 February 2014).

WHO 2012

World Health Organization. WHO Policy Recommendation: Seasonal Malaria Chemoprevention (SMC) for

CHARACTERISTICS OF STUDIES

Characteristics of included studies [ordered by study ID]

Plasmodium falciparum malaria control in highly seasonal transmission areas of the Sahel sub-region in Africa. www.who.int/malaria/publications/atoz/ smc_policy_recommendation_en_032012.pdf?ua=1 (accessed 8 April 2017).

WHO 2015

World Health Organization. World Malaria Report 2015. www.who.int/malaria/publications/world-malaria-report-2015/ en/ (accessed 8 March 2016).

WHO 2018

World Health Organization. World Malaria Report 2018. www.who.int/malaria/publications/world-malaria-report-2018/ en/ (accessed 1 August 2019).

References to other published versions of this review

Meremikwu 2002

Meremikwu M, Omari AAA. Antimalaria drugs given at regular intervals for preventing clinical malaria and severe anaemia in preschool children. *Cochrane Database of Systematic Reviews* 2002, Issue 3. [DOI: 10.1002/14651858.CD003756]

Meremikwu 2005

Meremikwu MM, Omari AAA, Garner P. Chemoprophylaxis and intermittent treatment for preventing malaria in children. *Cochrane Database of Systematic Reviews* 2005, Issue 4. [DOI: 10.1002/14651858.CD003756.pub2]

Meremikwu 2008

Meremikwu MM, Donegan S, Esu E. Chemoprophylaxis and intermittent treatment for preventing malaria in children. *Cochrane Database of Systematic Reviews* 2008, Issue 2. [DOI: 10.1002/14651858.CD003756.pub3]

Meremikwu 2012

Meremikwu MM, Donegan S, Sinclair D, Esu E, Oringanje C. Intermittent preventive treatment for malaria in children living in areas with seasonal transmission. *Cochrane Database of Systematic Reviews* 2012, Issue 2. [DOI: 10.1002/14651858.CD003756.pub4]

* Indicates the major publication for the study

Methods

Trial design: cluster-RCT Unit of randomization: administrative divisions Trial dates: April 2005 to August 2006 Length of follow-up: 11 months of age

Intermittent preventive treatment for malaria in infants (Review)

Armstrong Schellenberg 201		30; intracluster correlation coefficient (ICC) not given				
Participants	Number of participan	ts: 600 infants from 24 health divisions				
	Inclusion criteria: infants aged 2 to 11 months in the study area					
	Exclusion criteria: no	ne stated				
Interventions	 Intervention: intermittent preventive treatment in infants (IPTi) with sulfadoxine-pyrimet delivered in intervention divisions through existing government health centres when c sented for their routine EPI vaccine doses of DPT2, DPT3, and measles (given at 2, 3, and age, respectively Control: children presenting at government health centres in comparison divisions receiv tine EPI vaccine, but not IPTi 					
Outcomes	Outcomes included in	n the review				
	AnaemiaAdverse events					
	Outcomes not included in the review					
	All-cause hospital attendanceAntigenaemia					
Notes	Location: Lindi and Mtwara regions of southern Tanzania (192 clusters, 5760 households)					
	Malaria transmission: perennial transmission					
	Funding: Bill and Melinda Gates Foundation					
Risk of bias						
Bias	Authors' judgement	Support for judgement				
Random sequence genera- tion (selection bias)	Low risk	The trial authors used restricted randomization				
Allocation concealment (selection bias)	ent Low risk The trial authors performed randomization centrally with computer pr grammes					
Blinding of participants and personnel (perfor- mance bias) All outcomes	Low risk The trial used clusters, which minimized the risk of performance bias					
Blinding of outcome as- sessment (detection bias)	Low risk	The trial used clusters, which minimized the risk of performance bias				

All outcomes		
Incomplete outcome data (attrition bias) All outcomes	Unclear risk	The trial surveyed different participants at follow-up
Selective reporting (re- porting bias)	Low risk	The published trial report included all expected outcomes
Other bias	Low risk	The study appears to be free of other sources of bias.

Intermittent preventive treatment for malaria in infants (Review)

Armstrong Schellenberg 2010 TZA (Continued)

ochrane

orar\

Trusted evidence.

Better health.

Informed decisions.

Recruitment bias: "We allocated the 24 divisions to the two study arms using restricted randomization to assure adequate balance in terms of baseline mortality, overall population size, and geographic area (and hence district health management team)."

Baseline imbalances: "We used a program in Stata version 8.0 (Stata Corp., College Station, TX) to test whether each of these possibilities satisfied balance criteria, including the following.

- A mortality ratio between the two study arms of 0.9 to 1.1
- A population ratio between the two study arms of 0.7 to 1.3; and 3) an even distribution of intervention communities over the five project districts"

Incorrect analysis: "Statistical testing of household survey data was based on the t test, using a summary measure of the data from each of the 12 intervention and 12 comparison divisions. This adjusts both for the survey design and for the study design, which was randomized by division"

Loss of clusters: all clusters included in final analysis

Methods	Trial design: RCT				
	Trial dates: June 2010 to September 2013				
	Length of follow-up: 36 months of age				
Participants	Number of participants: 393 infants at 6 months of age				
	Inclusion criteria: (1) born to HIV uninfected mothers, (2) residency within 30 km of the study clinic with no intention of moving outside the study area, (3) agreement to come to the study clinic for any illness and to avoid medications outside the study protocol, (4) provision of informed consent by parent/guardian				
	Exclusion criteria: (1) no history of allergy or sensitivity to any study drugs, (2) absence of active med- ical problem requiring inpatient evaluation or chronic medical conditions requiring frequent attention, and (3) absence of clinically significant electrocardiogram (ECG) abnormalities, family history of long QT syndrome, and current use of drugs that prolong the QTc interval.				
Interventions	 Intervention: IPTi with SP (Kamsidar, Kampala Pharmaceutical Industries, Uganda), single dose each month from 6 months to 24 months of age 				
	 Intervention: IPTi with dihydroartemisinin-piperaquine (DHAP) (Duo-Cotexin, Beijing Holley-Cotece Pharmaceuticals, China), once daily for three consecutive days each month given monthly from 6 months to 24 months of age. Each drug was provided for administration at home according to weight- based guidelines. Participants did not receive routine immunization along with IPTi 				
	 Control: this group received no chemoprevention At the time of treatment allocation and during each visit to the study clinic, parents/guardians were given a 2-month supply of drugs and a diary with dates for dosing and check-offs to indicate administration 				
Outcomes	tion. Outcomes included in the review				
outcomes	 Clinical malaria All-cause mortality Severe malaria Hospital admissions Anaemia 				

Intermittent preventive treatment for malaria in infants (Review)



Bigira 2014 UGA (Continued)

- Change in haemoglobin
- Parasitaemia
- Adverse events

Outcomes not included in the review: none

Notes

Location: Tororo District, Uganda

Malaria transmission: perennial transmission; entomological inoculation rate (EIR) = 562 infectious bites/person/year (2002)

Funding: National Institutes of Health (HD059454). Holley-Cotec provided the DHAP

Risk of bias

Bias	Authors' judgement	Support for judgement
Random sequence genera- tion (selection bias)	Low risk	The trial used permuted block randomization with computer to generate the randomization list
Allocation concealment (selection bias)	Low risk	"Study participants were randomised to their assigned treatment group at 6 mo of age using pre made, consecutively numbered, sealed envelopes"
Blinding of participants and personnel (perfor- mance bias) All outcomes	Low risk	"Treatment allocation was performed by nurses not involved with patient care"
Blinding of outcome as- sessment (detection bias) All outcomes	Low risk	"Treatment allocation was performed by nurses not involved with patient care"
Incomplete outcome data (attrition bias) All outcomes	Low risk	The trial authors included 90% of infants in the analyses postintervention
Selective reporting (re- porting bias)	Low risk	The published trial report included all expected outcomes
Other bias	Low risk	The trial appears to be free of other sources of bias

Chandramohan 2005	GHA		
Methods	Trial design: cluster-RCT		
	Unit of randomization: households		
	Average cluster size = 26, ICCs and additional data provided by trial authors		
	Trial dates: September 2000 to June 2004		
	Length of follow-up: 24 months of age		
Participants	Number of participants: 96 clusters comprising a total of 2485 infants		
	Inclusion criteria: infants living in selected clusters attending routine immunization clinics for second (DPT-2) and third doses of diphtheria-pertussis-tetanus (DPT) vaccine (DPT-3), measles vaccine (usually at age 9 months) and at age 12 months		

Intermittent preventive treatment for malaria in infants (Review)

Chandramohan 2005 (GHA (Continued) Exclusion criteria: allergy to SP			
Interventions	 Intervention: SP (500 mg sulfadoxine and 25 mg pyrimethamine) first dose given at 2 months, second dose at 3 months, third at 9 months, and fourth dose at 12 months. 1/2 tablet at time of DPT-2 and DPT3 vaccines; 1 tablet at time of measles vaccine and at 12 months 			
	Placebo: all participants concurrently received routine immunization with DPT and measles vaccines			
	In addition, all infants received 1 month's supply of iron supplement (2.5 mL, 15 mg elemental iron, twice weekly for 4 weeks) when they received each vaccine.			
Outcomes	Outcomes included in the review			
	Clinical malaria			
	Anaemia			
	Hospital admissions			
	All-cause mortality			
	Adverse events			
	Outcomes not included in the review: none			
Notes	Location: Kassena-Nankana District, Upper East Region, Ghana			
	Malaria transmission: high/seasonal; EIR = 418 infective bites/person/year (almost all between June and November)			

Funding: Department for International Development (DFID) UK (grant No R7602).

Risk of bias			
Bias	Authors' judgement	Support for judgement	
Random sequence genera- tion (selection bias)	Low risk	The trial computer-generated random numbers	
Allocation concealment (selection bias)	Low risk	The trial used identical and centrally coded drugs and placebo	
Blinding of participants and personnel (perfor- mance bias) All outcomes	Low risk	"The study team and caretakers of study children were blinded to the drug codes."	
Blinding of outcome as- sessment (detection bias) All outcomes	Low risk	"The study team and caretakers of study children were blinded to the drug codes."	
Incomplete outcome data (attrition bias) All outcomes	High risk	Loss to follow up in the per protocol population was 11.8%	
Selective reporting (re- porting bias)	Low risk	Published report includes most expected outcomes	
Other bias	Low risk	The trial appears to be free of other sources of bias Recruitment bias: "To increase blinding, we assigned clusters allocated to sul- fadoxine-pyrimethamine or placebo to eight different drug codes (four sulfa- doxine-pyrimethamine and four placebo)."	

Intermittent preventive treatment for malaria in infants (Review)



Chandramohan 2005 GHA (Continued)

Baseline imbalances: there was baseline comparability of clusters from the data presented

Incorrect analysis: results adjusted for clustering

Loss of clusters: no loss of clusters identified

Methods	Trial design: cluster-RCT			
	Unit of randomization: sub districts			
	Average cluster size = 1	.3 villages; cluster effect = 1.5		
	Trial dates: December	2006 to March 2009		
	Length of follow-up: 18 months of age			
Participants	Number of participan	ts: 22 health sub districts comprising a total of 5882 infants		
	Inclusion criteria: infants living in health sub district attending routine immunization clinics for sec- ond (DPT-2) and third doses of diphtheria-pertussis-tetanus (DPT) vaccine (DPT-3), at age 3 and 4 months respectively and measles vaccine at age 9 months			
	Exclusion criteria: none stated			
Interventions	 Intervention: SP (500 mg sulfadoxine and 25 mg pyrimethamine) first dose given at 3 months, second dose at 4 months, and third at 9 months of age. 1/2 tablet at time of DPT-2 and DPT3 vaccines and measles/yellow fever vaccine Control: no implementation of IPTi in 11 health subdistricts used as control 			
	All participants concurrently received routine immunization with DPT, measles, and yellow fever vac- cines			
Outcomes	Outcomes included in the review			
	All-cause mortality			
	Outcomes not include	ed in the review: none		
Notes	Location: Kolokani District, Mali			
	Malaria transmission: hyperendemic; malaria prevalence in children under 5 years of age= 45 and > 70% (dry and rainy seasons respectively)			
	Funding: Institut de Recherche Biomédicale des Armées IRBA - ex- IMTSSA & UMR6236-URMITE, Mar- seille, France.			
	We only extracted and included data from Cohort 2 for this review			
Risk of bias				
Bias	Authors' judgement	Support for judgement		
Random sequence genera- tion (selection bias)	Unclear risk	"The 22 health sub-districts were randomised in a 1:1 ratio with the interven- tion in 11 health areas and the other 11 serving as controls". The trial authors did not provide any further details		

Intermittent preventive treatment for malaria in infants (Review)



Dicko 2012 MLI (Continued)

Allocation concealment (selection bias)	Unclear risk	The trial authors did not provide any details
Blinding of participants and personnel (perfor- mance bias)	Low risk	Individuals who were not involved in the implementation of IPTi and who were not aware if a locality was in the intervention or non-intervention zone collected the data.
All outcomes		Use of clusters minimizes the risk of performance bias.
Blinding of outcome as- sessment (detection bias) All outcomes	Low risk	Individuals who were not involved in the implementation of IPTi and who were not aware if a locality was in the intervention or non-intervention zone collected the data.
		Use of clusters also minimizes the risk of detection bias.
Incomplete outcome data (attrition bias) All outcomes	Low risk	Losses in intervention and control sites were less than 10%
Selective reporting (re- porting bias)	Low risk	The trial authors reported the prespecified outcomes that were in the protocol
Other bias	High risk	The trial appears to have several other sources of bias
		Recruitment bias: individuals recruited after clusters were randomized
		Baseline imbalances: no report on baseline comparability of clusters
		Incorrect analysis: no adjustment for clustering in the analysis was reported
		Loss of clusters: no information was provided

Gosling 2009 TZA Methods Trial design: RCT Trial dates: December 2004 to May 2008 Length of follow-up: 24 months of age Participants Number of participants: 2419 infants Inclusion criteria: all infants aged 8 to 16 weeks who attended clinics for WHO's Extended Program on Immunization (EPI) at the ten study health facilities (five in each site) for DPT2 and polio vaccination were eligible for inclusion. Exclusion criteria: infants who had any of the following conditions: history of allergy to study drugs; history of convulsions; clinical features of severe malnutrition or chronic illness, including infants with signs of HIV/AIDS; plans to leave the study area before 12 months of age; weight less than 4.5 kg at enrolment; and no witnessed, written consent from the caretaker. Interventions Interventions: IPTi with one of the following. SP: 250 mg sulfadoxine plus 12.5 mg pyrimethamine (Fansidar, F Hoffmann-La Roche, Basel, Switzer-• land) Chlorproguanil-dapsone: 15 mg chlorproguanil plus 18.75 mg dapsone (Lapdap, GlaxoSmithKline, • London, UK) for 3 days

Intermittent preventive treatment for malaria in infants (Review)

Copyright © 2019 The Authors. Cochrane Database of Systematic Reviews published by John Wiley & Sons, Ltd. on behalf of The Cochrane Collaboration.

Gosling 2009 TZA (Continued)	 Mefloquine: 125 mg mefloquine (Lariam, F Hoff mann-La Roche, Basel, Switzerland) given with DPT and Polio 2 immunization at about 2 months of age; DPT and polio 3 at 3 months of age; and measles vaccines at 9 months of age 				
	The 1st and 2nd doses of IPTi were either:				
	 SP: 250 mg sulfadoxine plus 12.5 mg pyrimethamine CD: 15 mg chlorproguanil plus 18.75 mg dapsone for 3 days MQ: 125 mg mefloquine 				
	The 3rd dose of IPTi at 9 months of age were either:				
		ine plus 25 mg pyrimethamine oguanil plus 28.125 mg dapsone for 3 days Jine			
	Placebo: identical placebos given at the same time points with iPTi				
	All treatments at the health facility were observed and administered with routine immunizations. Field workers visited participants on days 2 and 3 to ensure doses were taken.				
Outcomes	Outcomes included in	review			
	 Clinical malaria All-cause mortality Hospital admissions Anaemia Adverse events 	i			
	Outcomes not included in the review: none				
Notes	Location: Korogwe and Same Districts, Tanzania				
	Malaria transmission: moderate transmission site (Korogwe District, Tanga region) and a neighbour- ing low-transmission site (Same District, Kilimanjaro region). High SP resistance reported. EIR in neigh- bouring district (Muheza) was 148 infective bites per year (2000).				
	Funding: IPTi Consortium and Gates Malaria Partnership (both supported by Bill & Melinda Gates Foun- dation)				
	Additional notes: enrolment was prematurely suspended in the low-transmission site after interim analysis (low malaria incidence resulting in lower power) thus only data from moderate-transmission site is reported.				
	Witnessed bed net coverage: 87% at enrolment				
	Reported insecticide-treated net (ITN) coverage: 53% at enrolment				
Risk of bias					
Bias	Authors' judgement	Support for judgement			
Random sequence genera- tion (selection bias)	Low risk	The trial used computer-generated numbers for sequence generation			

Blinding of participants Low risk "Both research team and child were masked to treatment allocation." and personnel (perfor-

Intermittent preventive treatment for malaria in infants (Review)

mance bias)



Gosling 2009 TZA (Continued) All outcomes

Blinding of outcome as- sessment (detection bias) All outcomes	Low risk	"Both research team and child were masked to treatment allocation."
Incomplete outcome data (attrition bias) All outcomes	High risk	Percentage loss 15.3% (per protocol)
Selective reporting (re- porting bias)	Low risk	The trial authors reported relevant outcomes
Other bias	Low risk	The trial appears to be free of other sources of bias

Grobusch 2007 GAB

Methods	Trial design: RCT Trial dates: December 2002 to February 2005 Length of follow-up: 30 months of age			
Participants	Number of participants: 1189 infants			
	Inclusion criteria: provision of parental written informed consent or witnessed oral consent in the case of illiteracy and permanent residentship in the study area.			
	Exclusion criteria: known or suspected allergy to sulphonamides or pyrimethamine or signs and symptoms thereof and history of severe hepatic or renal dysfunction			
Interventions	 Intervention: IPTi with SP (500 mg sulfadoxine and 25 mg pyrimethamine) given at 3, 9, and 15 months of age. 1/2 tablet at 3, 9, and 15 months of age 			
	Placebo: identical placebos given at the same time points with iPTi			
Outcomes	Outcomes included in the review			
	Clinical malaria			
	All-cause mortality			
	• Anaemia			
	Change in haemoglobin/haematocrit			
	Adverse events			
	Outcomes not included in the review			
	Aspartate transaminase level			
	Creatinine level			
	White blood cell count			
Notes	Location: Lambaréné, Gabon			
	Malaria transmission: perennial, with little seasonal variation and entomological inoculation rate of 50 infective bites/person/year.			
	Funding: Bill & Melinda Gates Foundation (grant 28574), German Ministry of Education and Research (grant 01KA0202), German Academic Exchange Service			

Intermittent preventive treatment for malaria in infants (Review)

Grobusch 2007 GAB (Continued)

Risk of bias

Cochrane Database of Systematic Reviews

Bias	Authors' judgement	Support for judgement
Random sequence genera- tion (selection bias)	Low risk	The trial used computer-generated numbers for sequence generation
Allocation concealment (selection bias)	Low risk	The trial used identical centrally coded drug packages
Blinding of participants and personnel (perfor- mance bias) All outcomes	Low risk	"Two copies of the code were stored separately, accessible only to the princi- pal investigator or a delegate."
Blinding of outcome as- sessment (detection bias) All outcomes	Low risk	This was a placebo controlled trial and drug packages were centrally coded
Incomplete outcome data (attrition bias) All outcomes	High risk	Percentage loss was 15.5%
Selective reporting (re- porting bias)	Low risk	The trial reported key outcomes
Other bias	Low risk	The trial appeared to be free of other sources of bias

Kobbe 2007 GHA Methods Trial design: RCT Trial dates: January 2003 to September 2005 Length of follow-up: 24 months of age Participants Number of participants: 1070 infants (535 infants in each arm) Inclusion criteria: age 3 months (4 weeks tolerance accepted); permanent residence in study area Exclusion criteria: severe illness Interventions • Intervention: SP (250 mg sulfadoxine and 12.5 mg pyrimethamine) given at 3, 9, and 15 months of age: One tablet at 3, 9, and 15 months of age • Placebo: identical placebos given at the same time points with iPTi All participants concurrently received routine immunization with diphtheria-pertussis-tetanus (DPT) and measles vaccines Outcomes **Outcomes included in the review** Clinical malaria Anaemia Hospital admissions All-cause mortality Adverse events

Intermittent preventive treatment for malaria in infants (Review)



Kobbe 2007 GHA (Continued)

	Outcomes not included in the review: none	
Notes	Location: Afigya Sekyere district, Ghana	
	Malaria transmission: holoendemic, intense perennial (with seasonal peaks),	
	EIR = 400 infective bites/person/year	
	Funding: the Bundesministerium für Bildung und Forschung (grant 01KA0202)	
	The German Academic Exchange Service	
	La Roche (Basel, Switzerland) manufactured study drugs free of charge Sanofi-Aventis donated arte- sunate tablets for treatment of uncomplicated malaria episodes	

Risk of bias

Bias	Authors' judgement	Support for judgement
Random sequence genera- tion (selection bias)	Low risk	The trial used computer-generated random numbers
Allocation concealment (selection bias)	Low risk	The trial used identical and centrally coded drugs and placebo
Blinding of participants and personnel (perfor- mance bias) All outcomes	Low risk	"A study team of 2 doctors, a nurse, a technician, and a field worker, all blinded to group assignment, was responsible for recruitment, treatment, and subsequent visits"
Blinding of outcome as- sessment (detection bias) All outcomes	Low risk	"A study team of 2 doctors, a nurse, a technician, and a field worker, all blinded to group assignment, was responsible for recruitment, treatment, and subsequent visits"
Incomplete outcome data (attrition bias) All outcomes	High risk	Percentage loss of 18.5% (per protocol)
Selective reporting (re- porting bias)	Low risk	The trial reported most of the expected outcomes
Other bias	Low risk	The trial appeared to be free of other sources of bias

Macete 2006 MOZ	
Methods	Trial design: RCT
	Trial dates: September 2002 to February 2004
	Length of follow-up: 12 months of age
Participants	Number of participants: 1503 infants
	Inclusion criteria: infants (age 3 months at first dose); permanent residence in study area
	Exclusion criteria: allergy to sulfa drugs; illness that required admission to hospital
Interventions	 Intervention: SP given at age 3, 4, and 9 months of age and administered according to weight): < 5 kg, 1/4 tablet; 5 to 10 kg, 1/2 tablet; > 10 kg, 1 tablet

Intermittent preventive treatment for malaria in infants (Review)

Macete 2006 MOZ (Continued)

• Placebo: Identical placebos given at the same time points with iPTi

All participants received routine immunization with diphtheria-pertussis-tetanus (DPT) and measles vaccines

Outcomes	Outcomes included in the review
	Clinical malaria
	Severe malaria
	All-cause mortality
	• Anaemia
	Hospital admissions
	Adverse events
	Outcomes not included in the review
	Serological responses to EPI vaccines
Notes	Location: Manhica District (Maputo Province) Mozambique
	Malaria transmission: perennial transmission with EIR of 38 infective bites/person/year

Funding: Hoffman-La Roche provided SP (Fansidar) and placebo

Risk of bias

Bias	Authors' judgement	Support for judgement
Random sequence genera- tion (selection bias)	Low risk	The trial used computer-generated random numbers
Allocation concealment (selection bias)	Low risk	The trial used identical and centrally coded drugs and placebo
Blinding of participants and personnel (perfor- mance bias) All outcomes	Low risk	The trial used placebo and centrally-coded drugs limits the chance of perfor- mance bias
Blinding of outcome as- sessment (detection bias) All outcomes	Low risk	"A computer-generated treatment-allocation list was used by the health assis- tant to ensure that subsequent doses were administered from the bottle with the same treatment identification letter as the first dose"
Incomplete outcome data (attrition bias) All outcomes	Low risk	Percentage loss of 8.5%
Selective reporting (re- porting bias)	Low risk	The published trial report included all expected outcomes
Other bias	Low risk	The trial appeared to be free of other sources of bias

Massaga 2003 TZA

Methods	Trial design: RCT
	Trial dates: June 1999 to May 2000

Intermittent preventive treatment for malaria in infants (Review)

Massaga 2003 TZA (Continued)	Length of follow-up: 9 to 10 months of age			
Participants	Number of participants: 291 infants			
	Inclusion criteria: infants aged 12 to 16 weeks attending Maternal and Child Health (MCH) clinics for growth monitoring or to receive their third diphtheria-pertussis-tetanus (DPT) and oral poliovirus vac-cine			
	Exclusion criteria: congenital malformation; severe conditions that needed treatment in hospital; fever within past 2 days; packed-cell volume < 24%; taking chemoprophylaxis			
Interventions	Interventions			
	 Amodiaquine every 2 months and daily iron for 6 months 25 mg/kg over 3 days, with 10 mg/kg on first 2 days and 5 mg/kg on third day; 72 children 			
	 Amodiaquine and placebo; 74 children Iron and placebo: 7.5 mg elemental iron; 73 children Placebo and placebo; 72 children 			
	Infants received 2.5 mL daily supplementation of iron (3 mg of ferric ammonium citrate mixture/mL) or placebo for 6 months.			
	The first dose was given by the team and mothers were instructed how to administer the drug at home.			
Outcomes	Outcomes included in the review			
	Clinical malaria			
	All-cause mortality			
	Hospital admissions			
	• Anaemia			
	Adverse events			
	Outcomes not included in the review: none			
Notes	Location: Muheza district, north-eastern Tanzania			
	Malaria transmission: perennial/Holoendemic			
	Funding: Danish International Development Agency			
Risk of bias				
Bias	Authors' judgement Support for judgement			

Bias	Authors' judgement	Support for judgement
Random sequence genera- tion (selection bias)	Low risk	The trial used computer-generated random numbers
Allocation concealment (selection bias)	Low risk	The trial used identical and centrally coded drugs and placebo
Blinding of participants and personnel (perfor- mance bias) All outcomes	Low risk	"To ensure that treatment allocation was concealed from parents and the re- search team, and to ensure that infants received the right dose of medication, the trial drugs were coded and pre-packed."
Blinding of outcome as- sessment (detection bias) All outcomes	Low risk	"To ensure that treatment allocation was concealed from parents and the re- search team, and to ensure that infants received the right dose of medication, the trial drugs were coded and pre-packed."
Incomplete outcome data (attrition bias)	High risk	The percentage loss was 21%

Intermittent preventive treatment for malaria in infants (Review)



Massaga 2003 TZA (Continued) All outcomes

Selective reporting (re- porting bias)	Low risk	The trial authors reported most expected outcomes
Other bias	Low risk	The trial appeared to be free of other sources of bias

Methods	Trial design: RCT		
	Trial dates: March 200	3 to July 2005	
	Length of follow-up: 2	4 months of age	
Participants	Number of participan	ts: 1200 infants	
	Inclusion criteria: pare	ental informed consent and permanent residence in the study area	
	Exclusion criteria: cor reported allergy to sulf	nditions requiring hospital admission, signs of hepatic or renal dysfunction, and a-containing drugs	
Interventions	 Intervention: IPTi with SP at approximately 3, 9, and 15 months of age.1/2 tablet of SP (125/6.25 mg of sulfadoxine and pyrimethamine, respectively, per kg of body weight) 		
	 Placebo: identical placebos given at the same time points with iPTi All participants received routine immunization with diphtheria-pertussis-tetanus-Haemophilus influen- zae type b-hepatitis B virus dose 2, measles, and yellow fever vaccinations. 		
Outcomes	Outcomes included in the review		
	Clincal malaria		
	All-cause mortality		
	Hospital admissions		
	Anaemia		
	• Parasitaemia		
	Outcomes not included in the review: none		
Notes	Location: Tamale, Ghana		
	Malaria transmission: hyperendemic/perennial transmission and modest seasonal variation		
	Funding: German Ministry of Education and Research (grant 01KA0202), the German Academic Ex- change Service (DAAD), and Charite ´—University Medicine Berlin (grant 2005-543)		
Risk of bias			
Bias	Authors' judgement	Support for judgement	
Random sequence genera- tion (selection bias)	Low risk	The trial used block randomization	
Allocation concealment (selection bias)	Low risk	The trial used identical, centrally coded drug containers	

Intermittent preventive treatment for malaria in infants (Review)

Mockenhaupt 2007 GHA (Continued)

Blinding of participants and personnel (perfor- mance bias) All outcomes	Low risk	"The study team and caretakers of children were blinded to the treatment reg- imen. The randomisation and drug code lists were kept by an individual not in- volved in the analysis of the study"
Blinding of outcome as- sessment (detection bias) All outcomes	Low risk	"The study team and caretakers of children were blinded to the treatment reg- imen. The randomisation and drug code lists were kept by an individual not in- volved in the analysis of the study"
Incomplete outcome data (attrition bias) All outcomes	Low risk	There was no missing outcome data. The percentage loss was 5.5%
Selective reporting (re- porting bias)	Low risk	The published report included key outcomes
Other bias	Low risk	The trial appears free of other sources of bias

Methods	Trial design: RCT		
	Trial dates: March 2004 to March 2008		
	Length of follow-up: 24 months of age		
Participants	Number of participants: 1365 infants		
	Inclusion criteria: children aged 5 to 16 weeks resident in the trial area attending clinic prior to first OPV/PENT vaccination.		
	Exclusion criteria: infants with known allergy to any of the trial drugs, receiving cotrimoxazole pro- phylaxis for opportunistic infections, suffering concomitant illness requiring hospitalization or transfu- sion, or planning to be away from the study area for more than 6 months.		
Interventions	Interventions: IPTi with one of the following.		
	 SP (250 mg sulfadoxine, 12.5 mg pyrimethamine) plus 3 days of artesunate (AS3) 3 days of amodiaquine (AQ3)-artesunate (AS3): one paediatric amodiaquine tablet (67.5 mg), once daily for 3 days and one paediatric artesunate tablet (25 mg) once daily for 3 days 3 days of chlorproguanil-dapsone: one paediatric caplet (15 mg chlorproguanil and 18.75 mg of dap sone) once daily for 3 days administered at routine EPI visits -10 weeks, 14 weeks and 9 months 		
	Placebo: 2 placebo tablets co-administered once daily for 3 days.		
	Treatments at the health facility were observed and administered with routine immunizations.		
	Supplies of iron sulphate (2 mg/kg/day) were given at the first and second IPTi courses, and 1 month later at the fourth scheduled visit to the parent/guardian of study children for home administration during a 4-month period from 2.5 to 6.5 months of age.		
Outcomes	Outcomes included in the review		
	 Clinical malaria All-cause mortality Hospital admissions Anaemia Adverse events 		

Intermittent preventive treatment for malaria in infants (Review)



Odhiambo 2010 KEN (Continued)

	Outcomes not included in the review: none
Notes	Location: Asembo, Kenya
	Malaria transmission: Perennial with marked seasonal variation
	Funding: Bill & Melinda Gates Foundation Global Health Program, Grant ID# 28578.

Risk of bias

Authors' judgement	Support for judgement
Low risk	The trial used permuted block randomization for sequence generation
Low risk	The trial used centrally labelled and colour coded drug containers
Low risk	"The colour-arm assignment of the study identification numbers remained concealed to everyone except the technician. The technician did not have ac- cess to names of participants"
Low risk	"The colour-arm assignment of the study identification numbers remained concealed to everyone except the technician. The technician did not have access to names of participants"
Low risk	The percentage loss was 10%
Low risk	The trial protocol was available
Low risk	The trial appears free of other sources of bias
	Low risk Low risk Low risk Low risk Low risk

Schellenberg 2001 TZA

Methods	Trial design: RCT
	Trial dates: August 1999 to April 2000
	Length of follow-up: 24 months of age
Participants	Number of participants: 701 infants (350 versus 351)
	Inclusion criteria: infants have just received second dose of DPT and oral poliovirus vaccine
	Exclusion criteria: illness requiring hospital admission
Interventions	 Intervention: IPTi with SP (25 mg/kg sulfadoxine and 1.25 mg/kg pyrimethamine) first dose at 2 months, second dose at 3 months, and third at 9 months with 1/4 tablet for children < 5 kg, 1/2 tablet for children 5 to 10 kg, or 1 tablet for children > 10 kg
	 Placebo: identical placebos (consisting of lactose and maize starch) were also administered according to body weight as for IPTi
Outcomes	Outcomes included in the review

Intermittent preventive treatment for malaria in infants (Review)



Schellenberg 2001 TZA (Continued)

- Clinical malaria
- All-cause mortality
- Hospital admissions
- Anaemia
- Adverse events

Outcomes not included in the review

- Serological responses to EPI vaccines
- Outpatient visits

Notes

Location: Ifakara, Tanzania

Malaria transmission: perennial/holoendemic

Funding: UNDP/World Bank/WHO Special Programme for Research and Training in Tropical Diseases (TDR); Spanish Agency for International Cooperation (AECI); Fondo de Investigaciones Sanitarias (FIS number 00/0803); Swiss Agency for Development and Cooperation; Hoffman-La Roche provided the SP and placebo, and UNICEF provided the iron syrup.

Risk of bias

Bias	Authors' judgement	Support for judgement
Random sequence genera- tion (selection bias)	Low risk	The trial computer-generated the sequence generation
Allocation concealment (selection bias)	Low risk	The trial used sealed, opaque envelopes and identical, centrally coded drugs and placebo
Blinding of participants and personnel (perfor- mance bias) All outcomes	Low risk	No other project staff had ready access to treatment allocation information be- sides the health assistant who was not involved in the trial.
Blinding of outcome as- sessment (detection bias) All outcomes	Low risk	No other project staff had ready access to treatment allocation information be- sides the health assistant who was not involved in the trial.
Incomplete outcome data (attrition bias) All outcomes	Low risk	The percentage loss was 3%
Selective reporting (re- porting bias)	Low risk	The trial authors reported key outcomes
Other bias	Low risk	The trial appeared to be free of other sources of bias

Abbreviations: AIDS: acquired immunodeficiency syndrome; AQ: amodiaquine; AS: artesunate; DHAP: dihydroartemisinin-piperaquine; DPT:diphtheria-pertussis-tetanus; ECG: electrocardiogram; EIR: entomological inoculation rate; EPI: expanded programme on immunization; HIV: human immunodeficiency virus; ICC: intracluster correlation coefficient; IPTi: intermittent preventive treatment in infants; ITN: insecticide-treated net; OPV: oral poliovirus vaccine; PENT: pentavalent vaccine; RCT: randomized controlled trial; SP: sulfadoxine pyrimethamine.

Characteristics of excluded studies [ordered by study ID]

Intermittent preventive treatment for malaria in infants (Review)



Study	Reason for exclusion
Aponte 2009	A pooled analysis of 6 trials
Bojang 2010	Intermittent preventive treatment in children (IPTc) was the intervention studied and control arm was not randomized
Cissé 2006	IPTc was the intervention studied
Dicko 2008	IPTc was the intervention studied
Dicko 2011a	IPTc was the intervention studied
Dicko 2011b	IPTc was the intervention studied
Glinz 2015	Age of participants at enrolment was 12 to 36 months
Greenwood 1988	Chemoprophylaxis, not intermittent preventive treatment (IPT)
Konaté 2011a	IPTc was the intervention studied
Konaté 2011b	IPTc was the intervention studied
Kweku 2008	IPTc was the intervention studied
Lemnge 1997	Chemoprophylaxis (not IPT)
Liljander 2010	IPTc was the intervention studied
Menendez 1997	Chemoprophylaxis (not IPT)
Phiri 2012	IPT given to participants post discharge following recovery from malarial anaemia
Senn 2012	Study conducted outside sub-Saharan Africa
Sesay 2011	IPTc was the intervention studied
Tagbor 2011	IPTc was the intervention studied
Tine 2011	IPTc was the intervention studied
Wolde 1994	Chemoprophylaxis (not IPT)

Abbreviations: IPT: intermittent preventive treatment; IPTc: intermittent preventive treatment in children.

DATA AND ANALYSES

Comparison 1. IPTi versus placebo or no IPTi (by specific drug combination)

Outcome or subgroup title	No. of studies	No. of partici- pants	Statistical method	Effect size
1 Clinical malaria	10	10602	Rate Ratio (Random, 95% CI)	0.73 [0.65, 0.82]

Intermittent preventive treatment for malaria in infants (Review)



Outcome or subgroup title	No. of studies	No. of partici- pants	Statistical method	Effect size
1.1 IPTi AQ	1	146	Rate Ratio (Random, 95% CI)	0.35 [0.22, 0.56]
1.2 IPTi MQ	1	480	Rate Ratio (Random, 95% CI)	0.62 [0.44, 0.88]
1.3 IPTi SP	8	8774	Rate Ratio (Random, 95% CI)	0.79 [0.74, 0.85]
1.4 IPTi AQ-AS	1	547	Rate Ratio (Random, 95% CI)	0.75 [0.61, 0.94]
1.5 IPTi DHAP	1	147	Rate Ratio (Random, 95% CI)	0.42 [0.33, 0.54]
1.6 IPTi SP-AS	1	508	Rate Ratio (Random, 95% CI)	0.78 [0.62, 0.97]
2 Severe malaria	2		Rate Ratio (Fixed, 95% CI)	Subtotals only
2.1 IPTi SP	2	1347	Rate Ratio (Fixed, 95% CI)	0.92 [0.47, 1.81]
2.2 IPTi DHAP	1	147	Rate Ratio (Fixed, 95% CI)	1.29 [0.28, 5.98]
3 All-cause mortality	11	16930	Risk Ratio (M-H, Random, 95% CI)	0.94 [0.77, 1.14]
3.1 IPTi AQ	1	146	Risk Ratio (M-H, Random, 95% CI)	1.30 [0.30, 5.59]
3.2 IPTi MQ	1	640	Risk Ratio (M-H, Random, 95% CI)	0.67 [0.11, 3.96]
3.3 IPTi SP	9	14588	Risk Ratio (M-H, Random, 95% CI)	0.93 [0.74, 1.15]
3.4 IPTi AQ-AS	1	684	Risk Ratio (M-H, Random, 95% CI)	1.21 [0.58, 2.55]
3.5 IPTi DHAP	1	196	Risk Ratio (M-H, Random, 95% CI)	0.33 [0.01, 8.08]
3.6 IPTi SP-AS	1	676	Risk Ratio (M-H, Random, 95% CI)	0.83 [0.36, 1.89]
4 Hospital admission for any reason	9		Rate Ratio (Fixed, 95% CI)	Subtotals only
4.1 IPTi AQ	1	146	Rate Ratio (Fixed, 95% CI)	0.40 [0.21, 0.77]
4.2 IPTi MQ	1	480	Rate Ratio (Fixed, 95% CI)	0.98 [0.73, 1.31]
4.3 IPTi SP	7	7486	Rate Ratio (Fixed, 95% CI)	0.85 [0.78, 0.93]
4.4 IPTi AQ-AS	1	684	Rate Ratio (Fixed, 95% CI)	0.98 [0.76, 1.27]
4.5 IPTi DHAP	1	147	Rate Ratio (Fixed, 95% CI)	1.58 [0.46, 5.42]
4.6 IPTi SP-AS	1	676	Rate Ratio (Fixed, 95% CI)	0.92 [0.71, 1.20]
5 Parasitaemia	1		Rate Ratio (Random, 95% CI)	Subtotals only
5.1 IPTi SP	1	1200	Rate Ratio (Random, 95% CI)	0.66 [0.56, 0.79]
6 Anaemia	8		Rate Ratio (Random, 95% CI)	Subtotals only

Intermittent preventive treatment for malaria in infants (Review)

Outcome or subgroup title	No. of studies	No. of partici- pants	Statistical method	Effect size
6.1 IPTi AQ	1	146	Rate Ratio (Random, 95% CI)	0.29 [0.13, 0.63]
6.2 IPTi MQ	1	480	Rate Ratio (Random, 95% CI)	1.06 [0.78, 1.44]
6.3 IPTi SP	6	7438	Rate Ratio (Random, 95% CI)	0.82 [0.68, 0.98]
6.4 IPTi AQ-AS	1	684	Rate Ratio (Random, 95% CI)	0.77 [0.53, 1.12]
6.5 IPTi SP-AS	1	676	Rate Ratio (Random, 95% CI)	0.72 [0.49, 1.07]
7 Change in haemoglobin (or haematocrit)	3	4295	Mean Difference (IV, Random, 95% CI)	-0.03 [-0.43, 0.36]

Analysis 1.1. Comparison 1 IPTi versus placebo or no IPTi (by specific drug combination), Outcome 1 Clinical malaria.

Study or subgroup	IPTi	Control	log[Rate Ratio]	Rate Ratio	Weight	Rate Ratio
	Ν	Ν	(SE)	IV, Random, 95% CI		IV, Random, 95% CI
1.1.1 IPTi AQ						
Massaga 2003 TZA	74	72	-1 (0.236)	- + -	4.23%	0.35[0.22,0.56]
Subtotal (95% CI)				◆	4.23%	0.35[0.22,0.56]
Heterogeneity: Not applicable						
Test for overall effect: Z=4.41(P<0.000	1)					
1.1.2 IPTi MQ						
Gosling 2009 TZA	320	160	-0.5 (0.18)		5.85%	0.62[0.44,0.88]
Subtotal (95% CI)				•	5.85%	0.62[0.44,0.88]
Heterogeneity: Not applicable						
Test for overall effect: Z=2.66(P=0.01)						
1.1.3 IPTi SP						
Schellenberg 2001 TZA	350	351	-0.5 (0.2)		5.2%	0.62[0.42,0.92]
Chandramohan 2005 GHA	1243	1242	-0.3 (0.059)	+	11.13%	0.76[0.68,0.85]
Macete 2006 MOZ	748	755	-0.3 (0.118)	-+-	8.39%	0.77[0.61,0.98]
Grobusch 2007 GAB	594	595	-0.1 (0.244)		4.05%	0.88[0.55,1.42]
Mockenhaupt 2007 GHA	600	600	-0.3 (0.066)	+	10.83%	0.77[0.68,0.88]
Kobbe 2007 GHA	535	535	-0.2 (0.07)	+	10.66%	0.8[0.69,0.91]
Gosling 2009 TZA	319	160	0.1 (0.16)	-+-	6.58%	1.07[0.78,1.46]
Bigira 2014 UGA	98	49	-0.1 (0.128)	-+-	7.93%	0.93[0.72,1.2]
Subtotal (95% CI)				•	64.77%	0.79[0.74,0.85]
Heterogeneity: Tau ² =0; Chi ² =7.31, df=	7(P=0.4); I ² =4.28	%				
Test for overall effect: Z=6.8(P<0.0001))					
1.1.4 IPTi AQ-AS						
Odhiambo 2010 KEN	379	168	-0.3 (0.111)	-+-	8.72%	0.75[0.61,0.94]
Subtotal (95% CI)				\blacklozenge	8.72%	0.75[0.61,0.94]
Heterogeneity: Not applicable						
			Favours IPTi	0.05 0.2 1 5 2	⁰ Favour con	trol

Intermittent preventive treatment for malaria in infants (Review)



Study or subgroup	or subgroup IPTi Control log[Rate Rate Ratio Ratio]		Weight	Rate Ratio		
	Ν	Ν	(SE)	IV, Random, 95%	6 CI	IV, Random, 95% CI
Test for overall effect: Z=2.56(P=0.01)						
1.1.5 IPTI DHAP						
Bigira 2014 UGA	98	49	-0.9 (0.13)	-	7.84%	0.42[0.33,0.54]
Subtotal (95% CI)	50	45	-0.9 (0.13)	•	7.84%	0.42[0.33,0.54]
				•	1.84%	0.42[0.33,0.54]
Heterogeneity: Not applicable						
Test for overall effect: Z=6.67(P<0.0001)						
1.1.6 IPTi SP-AS						
Odhiambo 2010 KEN	339	169	-0.2 (0.114)	+	8.58%	0.78[0.62,0.97]
Subtotal (95% CI)				•	8.58%	0.78[0.62,0.97]
Heterogeneity: Not applicable						
Test for overall effect: Z=2.19(P=0.03)						
					1000/	
Total (95% CI)				•	100%	0.73[0.65,0.82]
Heterogeneity: Tau ² =0.03; Chi ² =41.41, d	lf=12(P<0.000)	1); I ² =71.02%				
Test for overall effect: Z=5.38(P<0.0001)						
Test for subgroup differences: Chi ² =34.0	02, df=1 (P<0.0	0001), I ² =85.3%				
			Favours IPTi	0.05 0.2 1	5 20 Favour co	ntrol

Analysis 1.2. Comparison 1 IPTi versus placebo or no IPTi (by specific drug combination), Outcome 2 Severe malaria.

Study or subgroup	IPTi	Control	log[Rate Ratio]	Rate Ratio	Weight	Rate Ratio
	N	N	(SE)	IV, Fixed, 95% CI		IV, Fixed, 95% CI
1.2.1 IPTi SP						
Mockenhaupt 2007 GHA	600	600	-0.2 (0.387)		79.62%	0.81[0.38,1.72]
Bigira 2014 UGA	98	49	0.4 (0.765)		20.38%	1.53[0.34,6.85]
Subtotal (95% CI)					100%	0.92[0.47,1.81]
Heterogeneity: Tau ² =0; Chi ² =0.56, df=	1(P=0.46); I ² =0%	1				
Test for overall effect: Z=0.24(P=0.81)						
1.2.2 IPTI DHAP						
Bigira 2014 UGA	98	49	0.3 (0.782)		100%	1.29[0.28,5.98]
Subtotal (95% CI)					100%	1.29[0.28,5.98]
Heterogeneity: Not applicable						
Test for overall effect: Z=0.33(P=0.74)						
			Favours IPTi	0.001 0.1 1 10	¹⁰⁰⁰ Favours cont	rol

Analysis 1.3. Comparison 1 IPTi versus placebo or no IPTi (by specific drug combination), Outcome 3 All-cause mortality.

Study or subgroup	IPTi n/N	Control n/N		Risk Ratio M-H, Random, 95% Cl				Weight	Risk Ratio M-H, Random, 95% Cl
1.3.1 IPTi AQ	11/14								M-H, Kandom, 95% CI
		Favours IPTi	0.001	0.1	1	10	1000	Favours control	

Intermittent preventive treatment for malaria in infants (Review)



Study or subgroup	IPTi n/N	Control n/N	Risk Ratio M-H, Random, 95% Cl	Weight	Risk Ratio M-H, Random, 95% CI
Massaga 2003 TZA	4/74	3/72		1.88%	1.3[0.3,5.59
Subtotal (95% CI)	74	72		1.88%	1.3[0.3,5.59
Total events: 4 (IPTi), 3 (Control)					
Heterogeneity: Not applicable					
Test for overall effect: Z=0.35(P=0.73)					
1.3.2 IPTi MQ					
Gosling 2009 TZA	2/320	3/320		1.26%	0.67[0.11,3.96
Subtotal (95% CI)	320	3/320		1.26%	0.67[0.11,3.96
Total events: 2 (IPTi), 3 (Control)	520	520		1.2070	0.01[0.11,5.50
Heterogeneity: Not applicable					
Test for overall effect: Z=0.45(P=0.66)					
1.3.3 IPTi SP					
Schellenberg 2001 TZA	8/350	8/351		4.27%	1[0.38,2.64
Chandramohan 2005 GHA	44/1183	35/1203		4.27%	1.28[0.83,1.98
Macete 2006 MOZ	12/748	14/755		6.86%	0.87[0.4,1.86
Macete 2000 MO2 Mockenhaupt 2007 GHA	22/600	23/600		12.19%	0.96[0.54,1.7
Kobbe 2007 GHA	8/535	11/535		4.92%	0.73[0.29,1.79
Grobusch 2007 GAB	1/504	4/507		0.84%	0.25[0.03,2.24
Gosling 2009 TZA	4/319	3/320		1.81%	1.34[0.3,5.93
Dicko 2012 MLI	51/2869	68/3013		31.03%	0.79[0.55,1.13
Bigira 2014 UGA	0/98	1/98		0.39%	0.33[0.01,8.08
Subtotal (95% CI)	0/98 7206	7382	-	83.34%	0.93[0.74,1.15
Total events: 150 (IPTi), 167 (Control)	1200	1302		03.3470	0.35[0.74,1.15
Heterogeneity: Tau ² =0; Chi ² =5.21, df=8(F	P-0 72), 12-00%				
Test for overall effect: Z=0.69(P=0.49)	0.13),1-0%				
1.3.4 IPTI AQ-AS					
Odhiambo 2010 KEN	15/347	12/337	-+	7.24%	1.21[0.58,2.55
Subtotal (95% CI)	347	337	•	7.24%	1.21[0.58,2.55
Total events: 15 (IPTi), 12 (Control)					
Heterogeneity: Not applicable					
Test for overall effect: Z=0.51(P=0.61)					
1.3.5 IPTI DHAP					
Bigira 2014 UGA	0/98	1/98		0.39%	0.33[0.01,8.08
Subtotal (95% CI)	98	98		0.39%	0.33[0.01,8.08
Total events: 0 (IPTi), 1 (Control)					
Heterogeneity: Not applicable					
Test for overall effect: Z=0.68(P=0.5)					
1.3.6 IPTi SP-AS					
Odhiambo 2010 KEN	10/339	12/337	-+	5.88%	0.83[0.36,1.89
Subtotal (95% CI)	339	337	+	5.88%	0.83[0.36,1.89
Total events: 10 (IPTi), 12 (Control)					
Heterogeneity: Not applicable					
Test for overall effect: Z=0.45(P=0.65)					
Total (95% CI)	8384	8546	•	100%	0.94[0.77,1.14
Total events: 181 (IPTi), 198 (Control)					
			1		

Intermittent preventive treatment for malaria in infants (Review)



Study or subgroup	subgroup IPTi		Control Risk Ratio				Weight	Risk Ratio	
	n/N	n/N		M-H, Rar	ndom	, 95% CI			M-H, Random, 95% CI
Test for overall effect: Z=0.64(P=	=0.52)								
Test for subgroup differences: C	chi ² =1.3, df=1 (P=0.94), I ² =0%								
		Favours IPTi	0.001	0.1	1	10	1000	Favours control	

Analysis 1.4. Comparison 1 IPTi versus placebo or no IPTi (by specific drug combination), Outcome 4 Hospital admission for any reason.

Study or subgroup	IPTi	Control	log[Rate Ratio]	Rate Ratio	Weight	Rate Ratio
	Ν	Ν	(SE)	IV, Fixed, 95% CI		IV, Fixed, 95% CI
1.4.1 IPTi AQ						
Massaga 2003 TZA	74	72	-0.9 (0.333)		100%	0.4[0.21,0.77]
Subtotal (95% CI)				◆	100%	0.4[0.21,0.77]
Heterogeneity: Tau ² =0; Chi ² =0, df=0(P	<0.0001); l ² =100	0%				
Test for overall effect: Z=2.74(P=0.01)						
1.4.2 IPTi MQ						
Gosling 2009 TZA	320	160	-0 (0.148)	+	100%	0.98[0.73,1.31]
Subtotal (95% CI)				♦	100%	0.98[0.73,1.31]
Heterogeneity: Not applicable						
Test for overall effect: Z=0.16(P=0.88)						
1.4.3 IPTi SP						
Schellenberg 2001 TZA	350	351	-0.4 (0.138)	+	11.27%	0.7[0.53,0.92]
Macete 2006 MOZ	748	755	-0.2 (0.084)	-	30.42%	0.81[0.69,0.95]
Chandramohan 2005 GHA	1183	1203	-0.1 (0.083)	-	31.16%	0.87[0.74,1.02]
Mockenhaupt 2007 GHA	600	600	-0.4 (0.177)		6.85%	0.69[0.49,0.97]
Kobbe 2007 GHA	535	535	-0.1 (0.154)	+	9.05%	0.91[0.68,1.23]
Gosling 2009 TZA	319	160	0.1 (0.142)	+	10.65%	1.15[0.87,1.51]
Bigira 2014 UGA	98	49	1.1 (0.597)	⊢ •──	0.6%	2.87[0.89,9.25]
Subtotal (95% CI)				•	100%	0.85[0.78,0.93]
Heterogeneity: Tau ² =0; Chi ² =12.65, df=	=6(P=0.05); l ² =5	2.59%				
Test for overall effect: Z=3.47(P=0)						
1.4.4 IPTi AQ-AS						
Odhiambo 2010 KEN	347	337	-0 (0.132)	+	100%	0.98[0.76,1.27]
Subtotal (95% CI)				•	100%	0.98[0.76,1.27]
Heterogeneity: Not applicable						
Test for overall effect: Z=0.16(P=0.87)						
1.4.5 IPTI DHAP						
Bigira 2014 UGA	98	49	0.5 (0.629)		100%	1.58[0.46,5.42]
Subtotal (95% CI)				-	100%	1.58[0.46,5.42]
Heterogeneity: Not applicable						
Test for overall effect: Z=0.73(P=0.47)						
1.4.6 IPTi SP-AS						
Odhiambo 2010 KEN	339	337	-0.1 (0.132)		100%	0.92[0.71,1.2]
Subtotal (95% CI)	555	551	0.1 (0.132)		100% 100%	0.92[0.71,1.2]
					L	
			Favours IPTi	0.001 0.1 1 10	¹⁰⁰⁰ Favours con	itrol

Intermittent preventive treatment for malaria in infants (Review)



Study or subgroup	IPTi	Control	log[Rate Ratio]		Rate Ratio		Weight	Rate Ratio	
	Ν	N	(SE)		IV, Fixe	d, 95% CI			IV, Fixed, 95% CI
Heterogeneity: Not applicable									
Test for overall effect: Z=0.59(P=0	.55)								
Test for subgroup differences: Ch	i²=8.16, df=1 (P=0.2	15), I ² =38.74%							
			Favours IPTi	0.001	0.1	1 10	1000	Favours contro	l

Analysis 1.5. Comparison 1 IPTi versus placebo or no IPTi (by specific drug combination), Outcome 5 Parasitaemia.

Study or subgroup	Experi- mental	Control	log[Rate Ratio]		Rate Ratio			Weight	Rate Ratio	
	Ν	Ν	(SE)		IV, Ra	ndom, 9	5% CI			IV, Random, 95% CI
1.5.1 IPTi SP										
Mockenhaupt 2007 GHA	600	600	-0.4 (0.089)			+			100%	0.66[0.56,0.79]
Subtotal (95% CI)						•			100%	0.66[0.56,0.79]
Heterogeneity: Not applicable										
Test for overall effect: Z=4.62(P<0.0001)									
			Favours IPTi	0.005	0.1	1	10	200	Favours contro	ol

Analysis 1.6. Comparison 1 IPTi versus placebo or no IPTi (by specific drug combination), Outcome 6 Anaemia.

Study or subgroup	IPTI	Control	log[Rate Ratio]	Rate Ratio	Weight	Rate Ratio
	N	Ν	(SE)	IV, Random, 95% CI		IV, Random, 95% CI
1.6.1 IPTi AQ						
Massaga 2003 TZA	74	72	-1.2 (0.396)		100%	0.29[0.13,0.63]
Subtotal (95% CI)				◆	100%	0.29[0.13,0.63]
Heterogeneity: Not applicable						
Test for overall effect: Z=3.14(P=0)						
1.6.2 IPTi MQ						
Gosling 2009 TZA	320	160	0.1 (0.156)	+	100%	1.06[0.78,1.44]
Subtotal (95% CI)				•	100%	1.06[0.78,1.44]
Heterogeneity: Not applicable						
Test for overall effect: Z=0.37(P=0.71)						
1.6.3 IPTi SP						
Schellenberg 2001 TZA	350	351	-0.7 (0.316)	-+	6.57%	0.5[0.27,0.92]
Chandramohan 2005 GHA	1243	1242	-0.4 (0.108)	+	19.89%	0.65[0.53,0.8]
Macete 2006 MOZ	748	755	-0.1 (0.151)	+	15.84%	0.87[0.65,1.17]
Kobbe 2007 GHA	535	535	-0.1 (0.076)	+	23.01%	0.93[0.8,1.08]
Mockenhaupt 2007 GHA	600	600	-0.3 (0.116)	+	19.11%	0.76[0.61,0.96]
Gosling 2009 TZA	319	160	0.1 (0.154)	+-	15.58%	1.16[0.86,1.57]
Subtotal (95% CI)				•	100%	0.82[0.68,0.98]
Heterogeneity: Tau ² =0.03; Chi ² =15.2, o	df=5(P=0.01); l ² =	=67.11%				
Test for overall effect: Z=2.14(P=0.03)						
1.6.4 IPTi AQ-AS						
			Favours IPTi	0.002 0.1 1 10 5	500 Favours co	ntrol

Intermittent preventive treatment for malaria in infants (Review)



Study or subgroup	ΙΡΤΙ	Control	ontrol log[Rate Rate Ratio Ratio]		Weight		Rate Ratio			
	N	Ν	(SE)		IV, Rar	ndom, 9	5% CI			IV, Random, 95% CI
Odhiambo 2010 KEN	347	337	-0.3 (0.192)			+			100%	0.77[0.53,1.12]
Subtotal (95% CI)						•			100%	0.77[0.53,1.12]
Heterogeneity: Not applicable										
Test for overall effect: Z=1.37(P=0.17)										
1.6.5 IPTi SP-AS										
Odhiambo 2010 KEN	339	337	-0.3 (0.198)			+			100%	0.72[0.49,1.07]
Subtotal (95% CI)						•			100%	0.72[0.49,1.07]
Heterogeneity: Not applicable										
Test for overall effect: Z=1.63(P=0.1)										
			Favours IPTi	0.002	0.1	1	10	500	Favours contro	ol

Analysis 1.7. Comparison 1 IPTi versus placebo or no IPTi (by specific drug combination), Outcome 7 Change in haemoglobin (or haematocrit).

Study or subgroup		IPTi	c	ontrol		Mea	an Difference			Weight	Mean Difference
	N	Mean(SD)	Ν	Mean(SD)		Rar	idom, 95% Cl				Random, 95% CI
Chandramohan 2005 GHA	1242	31 (4.2)	1243	31.4 (4.2)			-#-			32.32%	-0.4[-0.73,-0.07]
Grobusch 2007 GAB	594	30 (3)	595	30 (3)			+			31.84%	0[-0.34,0.34]
Armstrong Schellenberg 2010 TZA	347	9.7 (1.5)	274	9.4 (1.6)			-			35.84%	0.27[0.02,0.52]
Total ***	2183		2112				•			100%	-0.03[-0.43,0.36]
Heterogeneity: Tau ² =0.1; Chi ² =10.	13, df=2(P=	0.01); I ² =80.26%									
Test for overall effect: Z=0.16(P=0.	87)										
			Fa	vours control	-5	-2.5	0	2.5	5	Favours IPTi	

Comparison 2. Sensitivity analysis: IPTi with SP versus placebo or no IPTi

Outcome or subgroup title	No. of studies	No. of partici- pants	Statistical method	Effect size
1 Clinical malaria	4	3551	Rate Ratio (Random, 95% CI)	0.79 [0.71, 0.87]
2 Anaemia	3	3404	Rate Ratio (Random, 95% CI)	0.77 [0.62, 0.95]
3 All-cause mortality	4	3551	Risk Ratio (M-H, Random, 95% CI)	0.91 [0.60, 1.37]
4 Hospital admission for any reason	4	3551	Rate Ratio (Fixed, 95% CI)	0.78 [0.68, 0.88]

Intermittent preventive treatment for malaria in infants (Review)

Analysis 2.1. Comparison 2 Sensitivity analysis: IPTi with SP versus placebo or no IPTi, Outcome 1 Clinical malaria.

Study or subgroup	IPTi	Control	log[Rate Rate Ratio Ratio]		Rate Ratio		Rate Ratio			Weight	Rate Ratio
	Ν	Ν	(SE)		IV, Rane	dom, 95% Cl			IV, Random, 95% CI		
Schellenberg 2001 TZA	350	351	-0.5 (0.2)		-	+		6.96%	0.62[0.42,0.92]		
Macete 2006 MOZ	748	755	-0.3 (0.118)			+		19.45%	0.77[0.61,0.98]		
Mockenhaupt 2007 GHA	600	600	-0.3 (0.066)			•		56.95%	0.77[0.68,0.88]		
Bigira 2014 UGA	98	49	-0.1 (0.128)			+		16.63%	0.93[0.72,1.2]		
Total (95% CI)						•		100%	0.79[0.71,0.87]		
Heterogeneity: Tau ² =0; Chi ² =3.14,	df=3(P=0.37); I ² =4.38	3%									
Test for overall effect: Z=4.51(P<0.	.0001)										
			Favours IPTi	0.002	0.1	1 10	500	Favour contro	l		

Analysis 2.2. Comparison 2 Sensitivity analysis: IPTi with SP versus placebo or no IPTi, Outcome 2 Anaemia.

Study or subgroup	IPTI	Control	log[Rate Ratio]		Rate Ratio		Weight		Weight	Rate Ratio
	N	N	(SE)		IV, R	andom, 95% Cl				IV, Random, 95% CI
Schellenberg 2001 TZA	350	351	-0.7 (0.316)		-	- - -			10.73%	0.5[0.27,0.92]
Macete 2006 MOZ	748	755	-0.1 (0.151)			-			36.89%	0.87[0.65,1.17]
Mockenhaupt 2007 GHA	600	600	-0.3 (0.116)						52.39%	0.76[0.61,0.96]
Total (95% CI)						•			100%	0.77[0.62,0.95]
Heterogeneity: Tau ² =0.01; Chi ² =2	.61, df=2(P=0.27); I ² =	23.35%								
Test for overall effect: Z=2.46(P=0	.01)									
			Favours IPTi	0.01	0.1	1	10	100	Favours contro	ol

Analysis 2.3. Comparison 2 Sensitivity analysis: IPTi with SP versus placebo or no IPTi, Outcome 3 All-cause mortality.

Study or subgroup	IPTi	Control	Risk Ratio			Weight	Risk Ratio			
	n/N	n/N	M-H, Random, 95% Cl						M-H, Random, 95% Cl	
Schellenberg 2001 TZA	8/350	8/351			←			18.01%	1[0.38,2.64]	
Macete 2006 MOZ	12/748	14/755		-	-			28.93%	0.87[0.4,1.86]	
Mockenhaupt 2007 GHA	22/600	23/600		-	•			51.4%	0.96[0.54,1.7]	
Bigira 2014 UGA	0/98	1/49	-		<u> </u>			1.67%	0.17[0.01,4.06]	
Total (95% CI)	1796	1755			•			100%	0.91[0.6,1.37]	
Total events: 42 (IPTi), 46 (Control)										
Heterogeneity: Tau ² =0; Chi ² =1.17, df	=3(P=0.76); I ² =0%									
Test for overall effect: Z=0.45(P=0.65))									
		Favours IPTi	0.001	0.1	1 10)	1000	Favours control		

Intermittent preventive treatment for malaria in infants (Review)

Analysis 2.4. Comparison 2 Sensitivity analysis: IPTi with SP versus placebo or no IPTi, Outcome 4 Hospital admission for any reason.

Study or subgroup	IPTi	Control	log[Rate Ratio]		Rate Ratio	Weight	Rate Ratio
	N	N	(SE)		IV, Fixed, 95% CI		IV, Fixed, 95% CI
Schellenberg 2001 TZA	350	351	-0.4 (0.138)		+	22.93%	0.7[0.53,0.92]
Macete 2006 MOZ	748	755	-0.2 (0.084)		+	61.9%	0.81[0.69,0.95]
Mockenhaupt 2007 GHA	600	600	-0.4 (0.177)		+	13.94%	0.69[0.49,0.97]
Bigira 2014 UGA	98	49	1.1 (0.597)			1.23%	2.87[0.89,9.25]
Total (95% CI)					•	100%	0.78[0.68,0.88]
Heterogeneity: Tau ² =0; Chi ² =6.09), df=3(P=0.11); l²=50.7	7%					
Test for overall effect: Z=3.81(P=0))			1			
			Favours IPTi	0.001	0.1 1 10	¹⁰⁰⁰ Favours co	ntrol

Comparison 3. IPTi versus placebo or no IPTi (post-intervention follow-up)

Outcome or subgroup title	No. of studies	No. of partici- pants	Statistical method	Effect size
1 Clinical malaria	6		Rate Ratio (Random, 95% CI)	Subtotals only
1.1 IPTi MQ	1	451	Rate Ratio (Random, 95% CI)	1.00 [0.80, 1.26]
1.2 IPTi SP	5	5359	Rate Ratio (Random, 95% CI)	1.00 [0.93, 1.07]
1.3 IPTi AQ-AS	1	520	Rate Ratio (Random, 95% CI)	0.99 [0.82, 1.20]
1.4 IPTi SP-AS	1	520	Rate Ratio (Random, 95% CI)	0.99 [0.81, 1.20]
2 All-cause mortality	3		Risk Ratio (M-H, Fixed, 95% CI)	Subtotals only
2.1 IPTi MQ	1	449	Risk Ratio (M-H, Fixed, 95% CI)	0.54 [0.12, 2.39]
2.2 IPTi SP	3	2106	Risk Ratio (M-H, Fixed, 95% CI)	0.52 [0.24, 1.13]
3 Hospital admission for any reason	2		Rate Ratio (Random, 95% CI)	Subtotals only
3.1 IPTi MQ	1	450	Rate Ratio (Random, 95% CI)	1.37 [1.01, 1.87]
3.2 IPTi SP	2	1337	Rate Ratio (Random, 95% CI)	1.09 [0.84, 1.42]
4 Anaemia	4		Rate Ratio (Random, 95% CI)	Subtotals only
4.1 IPTi MQ	1	395	Rate Ratio (Random, 95% CI)	0.97 [0.68, 1.36]
4.2 IPTi SP	3	3479	Rate Ratio (Random, 95% CI)	0.89 [0.73, 1.08]
4.3 IPTi AQ-AS	1	684	Rate Ratio (Random, 95% CI)	0.89 [0.63, 1.26]
4.4 IPTi SP-AS	1	676	Rate Ratio (Random, 95% CI)	0.78 [0.54, 1.12]

Intermittent preventive treatment for malaria in infants (Review)

Study or subgroup	IPTi	Control	log[Rate Ratio]	Rate Ratio	Weight	Rate Ratio
	N	Ν	(SE)	IV, Random, 95% CI		IV, Random, 95% CI
3.1.1 IPTi MQ						
Gosling 2009 TZA	320	131	0 (0.117)	+	100%	1[0.8,1.26]
Subtotal (95% CI)				•	100%	1[0.8,1.26]
Heterogeneity: Not applicable						
Test for overall effect: Z=0.02(P=0.99)						
3.1.2 IPTi SP						
Chandramohan 2005 GHA	1088	1103	0.1 (0.07)	•	28.46%	1.05[0.92,1.21]
Grobusch 2007 GAB	315	287	-0.2 (0.203)	-+-	3.38%	0.83[0.56,1.24]
Kobbe 2007 GHA	535	535	0.1 (0.072)	+	26.9%	1.07[0.93,1.23]
Mockenhaupt 2007 GHA	520	527	-0.1 (0.067)	-	31.07%	0.92[0.81,1.05]
Gosling 2009 TZA	319	130	-0 (0.117)	+	10.19%	1[0.79,1.25]
Subtotal (95% CI)					100%	1[0.93,1.07]
Heterogeneity: Tau ² =0; Chi ² =3.67, df=4	(P=0.45); I ² =0%	b				
Test for overall effect: Z=0.03(P=0.98)						
3.1.3 IPTi AQ-AS						
Odhiambo 2010 KEN	379	141	-0 (0.099)	+	100%	0.99[0.82,1.2]
Subtotal (95% CI)				•	100%	0.99[0.82,1.2]
Heterogeneity: Not applicable						
Test for overall effect: Z=0.1(P=0.92)						
3.1.4 IPTi SP-AS						
Odhiambo 2010 KEN	379	141	-0 (0.099)	+	100%	0.99[0.81,1.2]
Subtotal (95% CI)				•	100%	0.99[0.81,1.2]
Heterogeneity: Not applicable						
Test for overall effect: Z=0.13(P=0.9)						
			Favours IPTi	0.001 0.1 1 10	¹⁰⁰⁰ Favour con	trol

Analysis 3.1. Comparison 3 IPTi versus placebo or no IPTi (post-intervention follow-up), Outcome 1 Clinical malaria.

Analysis 3.2. Comparison 3 IPTi versus placebo or no IPTi (post-intervention follow-up), Outcome 2 All-cause mortality.

Study or subgroup	IPTi Control Risk Ratio		Weight	Risk Ratio		
	n/N	n/N	M-H, Fixed, 95% Cl		M-H, Fixed, 95% CI	
3.2.1 IPTi MQ						
Gosling 2009 TZA	4/319	3/130	— <mark>—</mark> —	100%	0.54[0.12,2.39]	
Subtotal (95% CI)	319	130		100%	0.54[0.12,2.39]	
Total events: 4 (IPTi), 3 (Control)						
Heterogeneity: Not applicable						
Test for overall effect: Z=0.81(P=0.42)						
3.2.2 IPTi SP						
Grobusch 2007 GAB	1/315	0/287		2.95%	2.73[0.11,66.85]	
Mockenhaupt 2007 GHA	6/525	13/529		73.06%	0.47[0.18,1.21]	
Gosling 2009 TZA	3/319	3/131		23.99%	0.41[0.08,2.01]	
		Favours IPTi 0.001	L 0.1 1 10 1	⁰⁰⁰ Favours control		

Intermittent preventive treatment for malaria in infants (Review)



Study or subgroup	IPTi	Control Risk Ratio			Weight	Risk Ratio				
	n/N	n/N		M-H, Fixed, 95% CI					M-H, Fixed, 95% Cl	
Subtotal (95% CI)	1159	947		•				100%	0.52[0.24,1.13]	
Total events: 10 (IPTi), 16 (Cont	rol)									
Heterogeneity: Tau ² =0; Chi ² =1.1	17, df=2(P=0.56); I ² =0%									
Test for overall effect: Z=1.66(P=	=0.1)									
		Favours IPTi	0.001	0.1	1	10	1000	Favours control		

Analysis 3.3. Comparison 3 IPTi versus placebo or no IPTi (postintervention follow-up), Outcome 3 Hospital admission for any reason.

Study or subgroup	IPTi	Control	log[Rate Ratio]	Rate Ratio	Weight	Rate Ratio
	N	Ν	(SE)	IV, Random, 95% Cl		IV, Random, 95% CI
3.3.1 IPTi MQ						
Gosling 2009 TZA	320	130	0.3 (0.157)	+	100%	1.37[1.01,1.87]
Subtotal (95% CI)				♦	100%	1.37[1.01,1.87]
Heterogeneity: Not applicable						
Test for overall effect: Z=2.01(P=0.04)						
3.3.2 IPTi SP						
Kobbe 2007 GHA	448	439	0.2 (0.229)	-	34.45%	1.17[0.75,1.84]
Gosling 2009 TZA	319	131	0.1 (0.166)		65.55%	1.06[0.76,1.46]
Subtotal (95% CI)				•	100%	1.09[0.84,1.42]
Heterogeneity: Tau ² =0; Chi ² =0.14, df=1	L(P=0.71); I ² =0%					
Test for overall effect: Z=0.67(P=0.5)				, , , ,		
			Favours IPTi	0.001 0.1 1 10	1000 Favours co	ntrol

Analysis 3.4. Comparison 3 IPTi versus placebo or no IPTi (post-intervention follow-up), Outcome 4 Anaemia.

Study or subgroup	IPTi	Control	log[Rate Ratio]	Rate Ratio	Weight	Rate Ratio
	N	N	(SE)	IV, Random, 95	5% CI	IV, Random, 95% CI
3.4.1 IPTi MQ						
Gosling 2009 TZA	265	130	-0 (0.176)		100%	0.97[0.68,1.36]
Subtotal (95% CI)				•	100%	0.97[0.68,1.36]
Heterogeneity: Not applicable						
Test for overall effect: Z=0.2(P=0.84)						
3.4.2 IPTi SP						
Chandramohan 2005 GHA	1243	1242	0.1 (0.257)	_ +	14.69%	1.09[0.66,1.8]
Grobusch 2007 GAB	315	287	-0.2 (0.133)		53.58%	0.78[0.6,1.01]
Gosling 2009 TZA	261	131	-0 (0.174)	+	31.73%	1[0.71,1.4]
Subtotal (95% CI)				•	100%	0.89[0.73,1.08]
Heterogeneity: Tau ² =0; Chi ² =2.04, df=	2(P=0.36); I ² =1.7	7%				
Test for overall effect: Z=1.22(P=0.22)						
3.4.3 IPTI AQ-AS						
Odhiambo 2010 KEN	347	337	-0.1 (0.177)		100%	0.89[0.63,1.26]
			Favours IPTi	0.01 0.1 1	10 100 Favours co	ontrol

Intermittent preventive treatment for malaria in infants (Review)



Study or subgroup	IPTi	Control	log[Rate Ratio]		Rate Ratio			Weight	Rate Ratio	
	Ν	Ν	(SE)		IV, Random, 95% CI				r	V, Random, 95% CI
Subtotal (95% CI)						•			100%	0.89[0.63,1.26]
Heterogeneity: Not applicable										
Test for overall effect: Z=0.67(P=0.5)										
3.4.4 IPTi SP-AS										
Odhiambo 2010 KEN	339	337	-0.3 (0.185)			-+-			100%	0.78[0.54,1.12]
Subtotal (95% CI)						•			100%	0.78[0.54,1.12]
Heterogeneity: Not applicable										
Test for overall effect: Z=1.36(P=0.17)										
			Favours IPTi	0.01	0.1	1	10	100	Favours contro	l

Comparison 4. IPTi versus placebo or no IPTi (adverse events)

Outcome or subgroup title	No. of studies	No. of partici- pants	Statistical method	Effect size
1 SP	4		Risk Ratio (M-H, Fixed, 95% CI)	Totals not selected
1.1 Stevens-Johnson syndrome	1		Risk Ratio (M-H, Fixed, 95% CI)	0.0 [0.0, 0.0]
1.2 Fever	2		Risk Ratio (M-H, Fixed, 95% CI)	0.0 [0.0, 0.0]
1.3 Loss of appetite	1		Risk Ratio (M-H, Fixed, 95% CI)	0.0 [0.0, 0.0]
1.4 Weakness	1		Risk Ratio (M-H, Fixed, 95% CI)	0.0 [0.0, 0.0]
1.5 Skin	2		Risk Ratio (M-H, Fixed, 95% CI)	0.0 [0.0, 0.0]
1.6 Gastrointestinal	2		Risk Ratio (M-H, Fixed, 95% CI)	0.0 [0.0, 0.0]
1.7 Respiratory	1		Risk Ratio (M-H, Fixed, 95% CI)	0.0 [0.0, 0.0]
1.8 Laboratory abnormalities	1		Risk Ratio (M-H, Fixed, 95% CI)	0.0 [0.0, 0.0]
1.9 Thrombocytopenia	1		Risk Ratio (M-H, Fixed, 95% CI)	0.0 [0.0, 0.0]
1.10 Elevated aspartate aminotrans- ferase	1		Risk Ratio (M-H, Fixed, 95% CI)	0.0 [0.0, 0.0]
1.11 Elevated alanine aminotrans- ferase	1		Risk Ratio (M-H, Fixed, 95% CI)	0.0 [0.0, 0.0]
1.12 Neutropenia	1		Risk Ratio (M-H, Fixed, 95% CI)	0.0 [0.0, 0.0]
2 DHAP	1		Risk Ratio (M-H, Fixed, 95% CI)	Totals not selected
2.1 Fever	1		Risk Ratio (M-H, Fixed, 95% CI)	0.0 [0.0, 0.0]
2.2 Thrombocytopenia	1		Risk Ratio (M-H, Fixed, 95% CI)	0.0 [0.0, 0.0]

Intermittent preventive treatment for malaria in infants (Review)



Outcome or subgroup title	No. of studies	No. of partici- pants	Statistical method	Effect size
2.3 Elevated aspartate aminotrans- ferase	1		Risk Ratio (M-H, Fixed, 95% CI)	0.0 [0.0, 0.0]
2.4 Elevated alanine aminotrans- ferase	1		Risk Ratio (M-H, Fixed, 95% CI)	0.0 [0.0, 0.0]
2.5 Neutropenia	1		Risk Ratio (M-H, Fixed, 95% CI)	0.0 [0.0, 0.0]

Analysis 4.1. Comparison 4 IPTi versus placebo or no IPTi (adverse events), Outcome 1 SP.

Study or subgroup	IPTi	Control	Risk Ratio	Risk Ratio		
	n/N	n/N	M-H, Fixed, 95% Cl	M-H, Fixed, 95% Cl		
4.1.1 Stevens-Johnson syndrome						
Kobbe 2007 GHA	2/535	1/535		2[0.18,21.99]		
4.1.2 Fever						
Grobusch 2007 GAB	10/594	12/594	+	0.83[0.36,1.91]		
Bigira 2014 UGA	78/98	79/98	+	0.99[0.86,1.14]		
4.1.3 Loss of appetite						
Grobusch 2007 GAB	2/594	0/595		- 5.01[0.24,104.1]		
4.1.4 Weakness						
Grobusch 2007 GAB	0/594	1/595		0.33[0.01,8.18]		
4.1.5 Skin						
Chandramohan 2005 GHA	27/1103	32/1108	_+_	0.85[0.51,1.4]		
Grobusch 2007 GAB	14/594	17/595	-+-	0.82[0.41,1.66]		
4.1.6 Gastrointestinal						
Kobbe 2007 GHA	72/535	32/535	-+-	2.25[1.51,3.35]		
Grobusch 2007 GAB	38/594	29/595	+-	1.31[0.82,2.1]		
4.1.7 Respiratory						
Grobusch 2007 GAB	18/594	18/595		1[0.53,1.91]		
4.1.8 Laboratory abnormalities						
Grobusch 2007 GAB	9/594	8/595		1.13[0.44,2.9]		
4.1.9 Thrombocytopenia						
Bigira 2014 UGA	17/98	18/98	-+-	0.94[0.52,1.72]		
4.1.10 Elevated aspartate aminotransfera	se					
Bigira 2014 UGA	8/98	7/98		1.14[0.43,3.03]		
4.1.11 Elevated alanine aminotransferase						
Bigira 2014 UGA	4/98	4/98		1[0.26,3.89]		
		Favours IPTi	0.005 0.1 1 10	200 Favours control		

Intermittent preventive treatment for malaria in infants (Review)



Study or subgroup	IPTi	Control			lisk Ratio			Risk Ratio		
4.1.12 Neutropenia	n/N	n/N		м-н,	Fixed, 9	5% CI		M-H, Fixed, 95% Cl		
Bigira 2014 UGA	6/98	3/98						2[0.51,7.77]		
		Favours IPTi	0.005	0.1	1	10	200	Favours control		

Analysis 4.2. Comparison 4 IPTi versus placebo or no IPTi (adverse events), Outcome 2 DHAP.

Study or subgroup	IPTi	Control	Risk Ratio	Risk Ratio
	n/N	n/N	M-H, Fixed, 95% CI	M-H, Fixed, 95% Cl
4.2.1 Fever				
Bigira 2014 UGA	46/98	79/98	+	0.58[0.46,0.73]
4.2.2 Thrombocytopenia				
Bigira 2014 UGA	5/98	18/98	—+—	0.28[0.11,0.72]
4.2.3 Elevated aspartate aminotr	ransferase			
Bigira 2014 UGA	3/98	7/98	+	0.43[0.11,1.61]
4.2.4 Elevated alanine aminotrar	nsferase			
Bigira 2014 UGA	3/98	4/98		0.75[0.17,3.26]
4.2.5 Neutropenia				
Bigira 2014 UGA	1/98	3/98		0.33[0.04,3.15]
		Favours IPTi ^{0.}	01 0.1 1 10	¹⁰⁰ Favours control

ADDITIONAL TABLES

Table 1. Definitions of outcome measures used in the included trials

Trial	Clinical malaria	Anaemia	
Armstrong Schel- lenberg 2010 TZA	Not reported	Severe anaemia defined as haemoglobin level of < 8 g/dL.	
		Mild anaemia defined as haemo- globin level of < 11 g/dL.	
Bigira 2014 UGA	Documented fever (tympanic temperature ≥ 38.0°C) or history of fever in the previous 24 hours plus parasitaemia (thick blood smear).	Moderate–severe anaemia was defined as haemoglobin level of < 8.0 g/dL.	
Chandramohan 2005 GHA	Not reported	Anaemia was defined as packed- cell volume of < 24%.	
Dicko 2012 MLI	Not reported	Not reported	
Gosling 2009 TZA	Either a history of fever during the previous 2 days or an axillary tempera- ture greater than 37.5°C plus parasitaemia of any density	Moderate anaemia was defined as haemoglobin level of < 8.0 g/ dL	

Intermittent preventive treatment for malaria in infants (Review)

Table 1. Definitions of outcome measures used in the included trials (Continued)

Grobusch 2007 GAB	The presence of any asexual <i>P falciparum</i> parasitaemia and either a rectal temperature of at least 38.5°C or a history of fever during the last 48 hours reported by the mother.	Anemia was defined as a haemo- globin level of < 8.0 g/dL.	
Kobbe 2007 GHA	A malaria episode was defined as fever (temperature 38.0°C or fever during the preceding 48 hours reported by mothers without being asked), accompanied by asexual <i>P falciparum</i> parasitaemia of 1500 parasites/mL.	Anemia was defined as haemo- globin level of < 7.5 g/dL.	
Macete 2006 MOZ	An episode of clinical malaria was defined as an axillary temperature of ≥ 37.5°C together with asexual <i>P falciparum</i> parasitaemia of any density.	Severe anaemia was defined as a packed-cell volume of < 25%.	
Massaga 2003 TZA	A febrile malarial episode was diagnosed in infants with a reported history of fever within the last 24 to 72 hours or a measured temperature of 37.5°C or greater (or both), who had a positive blood slide with asexual forms of <i>P</i> <i>falciparum</i> at any level of parasite density at time of contact with Maternal and Child Health clinic.	Anaemia was defined as packed- cell volume of < 24%.	
Mockenhaupt 2007 GHA	Malaria was defined as parasitaemia of any density plus fever (axillary temperature, ≥ 37.5°C) or a voluntarily reported history of fever within 48 hours of presentation to the clinic.	Severe anaemia was defined as haemoglobin level of < 7.0 g/dL.	
Odhiambo 2010 KEN	An episode of clinical malaria was defined as an axillary temperature of at least 37.5°C or history of fever in the preceding 48 hours together with asexual <i>P falciparum</i> parasitaemia of any density.	Moderate-to-severe anaemia de- fined as haemoglobin level of < 8 g/dL.	
Schellenberg 2001 TZA	A clinical malaria episode was defined as an axillary temperature of at least 37.5°C together with asexual <i>P falciparum</i> parasitaemia of any densi- ty.	Severe anaemia was defined as a packed-cell volume of < 25%.	

Table 2. Additional data: IPTi versus placebo or no IPTi

Prespec- ified out- come	Trial-reported out- come	Trial	Number of partici- pants	IPTi	Placebo or no IPTi	Comparative results re- ported in ar- ticle
Anaemia	Mild anaemia (< 11 g/ dL)	Armstrong Schellenberg 2010 TZA	620	277/346 (80%)	241/274 (88%)	P = 0.02
	Severe anaemia (< 8		620	40/346 (12%)	44/274	P=0.19
	g/dL)				(16%)	
	Moderate-to-severe	Bigira 2014 UGA	196	145/1113	66/1112	P=0.04
	anaemia (< 8 g/dL)	IPTi SP		(13%)	(6%)	
		Bigira 2014 UGA	196	25/899 (3%)	66/1112	P=0.04
		IPTI DHAP			(6%)	
	Moderate anaemia	Grobusch 2007 GAB	1011	65/504 (13%)	88/507	P = 0.05
	(at least one episode)	IPTI SP			(17%)	
Severe malaria	Severe malaria (WHO definition)	Macete 2006 MOZ	1503	26/748 (4%)	29/755	P = 0.66

Intermittent preventive treatment for malaria in infants (Review)

Table 2. Additional data: IPTi versus placebo or no IPTi (Continued)

		•			(4%)	
Para- sitaemia	Asymptomatic para- sitaemia	Bigira 2014 UGA	196	59/500	60/528	P = 0.89
		IPTi SP		(12%)	(11%)	
		Bigira 2014 UGA	196	24/849	60/528	P < 0.001
		IPTI DHAP		(3%)	(11%)	

Abbreviations: IPTi: intermittent preventive treatment in infants.

Table 3. Adverse event information not appropriate for meta-analysis

Type of an- timalarial drug	Trial	Adverse event	Comments
Sulfadox- ine-pyrimetha (SP)	Macete 2006 เm i ศ อ Z	Chest in- drawing	RR 0.57, 95% CI 0.34 to 0.94, P = 0.025
(31)		Splenomegaly	RR 0.06, 95% CI 0.01 to 0.47, P < 0.001
		Diarrhoea	RR 0.09, 95% CI 0.01 to 0.69, P = 0.002
		Skin	No severe cutaneous reactions
	Schellenberg 2001 TZA	Fever	PE 13%, 95% CI 0.1 to 24.3, P = 0.048
	2001 124	Vomiting	"The frequency of vomiting after each dose was low (1%) and similar in each group."
		Skin	"No severe skin reactions were reported in any child at any stage."
	Armstrong Schellenberg 2010 TZA	Skin	"No children aged 2–11 months were admitted because of a rash associated with SP in either IPTi or comparison divisions."
	2010 124	Fever	"Fever in the 2 weeks before the survey was similar in the two groups, being reported for 38% children in the intervention areas and 41% children in comparison areas (P = 0.24)."
	Chandramo- han 2005 GHA	Vomiting	"The proportions of children who vomited after administration of drugs was simi- lar between the two groups (0.4% in the placebo group versus 0.3% in the sulfadox- ine-pyrimethamine group)"
Amodi- aquine + artesunate	Odhiambo 2010 KEN	Skin and haematolog- ical	"No serious cutaneous adverse events were noted, and no cases of severe haemoly- sis were recorded."
SP in combi- nation	Odhiambo 2010 KEN	Skin and haematolog- ical	
Amodi- aquine	Massaga 2003 TZA	Haematolog- ical	"No clinical adverse effects such as sore throat or agranulocytosis were reported or observed during the study." "No significant difference in mean leucocyte counts between the groups."

Intermittent preventive treatment for malaria in infants (Review)



Abbreviations: CI: confidence interval; PE: protective efficacy; SP: sulfadoxine-pyrimethamine. RR: risk ratio; IPTi: intermittent preventive treatment in infants.

APPENDICES

Appendix 1. Search strategies

Search set	CIDG SR ^a	CENTRAL	MEDLINE ^b	Embase ^b	LILACS ^b
1	malaria	Malaria [Mesh, ti, ab]	Malaria [Mesh, ti, ab]	Malaria (Emtree, ti,ab)	malaria
2	prophylaxis	Prophylaxis ti,ab	Prophylaxis ti,ab	Prophylaxis ti,ab	prophylaxis
3	intermittent treatment	intermittent treatment ti, ab	Chemoprophylaxis ti,ab	Chemoprophylaxis ti,ab	intermittent treatment
4	IPT*	Prevention ti, ab	Prevention ti, ab	Prevention ti, ab	IPT\$
5	Infant* OR newborn* OR neonatal	presumptive treatment ti, ab	intermittent treatment ti,ab	intermittent treatment ti,ab	Infant\$ OR newborn\$ OR neonatal
6	2 or 3 or 4	IPT* ti, ab	presumptive treatment ti, ab	presumptive treatment ti, ab	2 or 3 or 4
7	1 and 5 and 6	Infant* OR newborn* OR neonatal ti,ab	IPT* ti, ab	IPT* ti, ab	1 and 5 and 6
8	_	2 or 3 or 4 or 5 or 6	2 or 3 or 4 or 5 or 6 or 7	2 or 3 or 4 or 5 or 6 or 7	_
9	_	1 and 7 and 8	Infant* OR newborn* OR neonatal ti,ab	Infant* OR newborn* OR neonatal ti,ab	_
10	_	_	1 and 8 and 9	1 and 8 and 9	_

^aCochrane Infectious Diseases Group Specialized Register.

^bSearch terms used in combination with the search strategy for retrieving trials developed by the Cochrane Collaboration (Lefebvre 2011).

CONTRIBUTIONS OF AUTHORS

Martin Meremikwu (MM) conceived the idea for the review. Ekpereonne Esu (EE) assessed the eligibility of trials. Chioma Oringanje (CO) and EE extracted data and assessed the methodological quality of eligible trials. EE entered data into Review Manager 5 (Review Manager 2014). EE prepared the 'Summary of findings tables' and GRADE assessments. All review authors read, provided input, and approved the final version.

DECLARATIONS OF INTEREST

Ekpereonne Esu has no known conflicts of interest.

Chioma Oringanje has no known conflicts of interest.

Martin Meremikwu has no known conflicts of interest.

Intermittent preventive treatment for malaria in infants (Review)



SOURCES OF SUPPORT

Internal sources

- University Of Calabar, Nigeria.
- Liverpool School Of Tropical Medicine, UK.

External sources

- Department for International Development, UK.
 - Project number 300342-104

DIFFERENCES BETWEEN PROTOCOL AND REVIEW

There are no differences between the protocol and the review.

INDEX TERMS

Medical Subject Headings (MeSH)

Africa South of the Sahara; Antimalarials [*therapeutic use]; Disease Eradication; Drug Combinations; Endemic Diseases; Malaria [*prevention & control]; Parasitemia [drug therapy]; Randomized Controlled Trials as Topic

MeSH check words

Humans; Infant