

CHANGE YOUR ADDRESS

WITH IMMIGRATION AND CUSTOMS ENFORCEMENT (ICE) AND THE EXECUTIVE OFFICE FOR IMMIGRATION REVIEW (EOIR) IMMIGRATION COURT

UPDATE YOUR ADDRESS SO YOU DON'T MISS YOUR APPOINTMENTS OR COURT DATE

To ensure the best outcome for your case, you have to keep your address current with ICE and the Immigration Court. You must notify us within 5 days of your move. If you miss this deadline, notify us immediately.

Remember, you are required to:

- Know where your local ICE office is located
- Go to all scheduled appointments with your ICE Officer and go to all Immigration Court hearings
- Keep all immigration paperwork
- Provide your correct or new address to the immigration court.

If you have questions:

About ICE related issues or local ICE office locations call: 1-888-351-4024


About your Immigration Court hearing, call: 1-800-898-7180

What do I need?

What do I do?

Alien's Change of Address Form/


Your A#



Your new address and phone n umber

Your old address

the charge(s) set forth above.



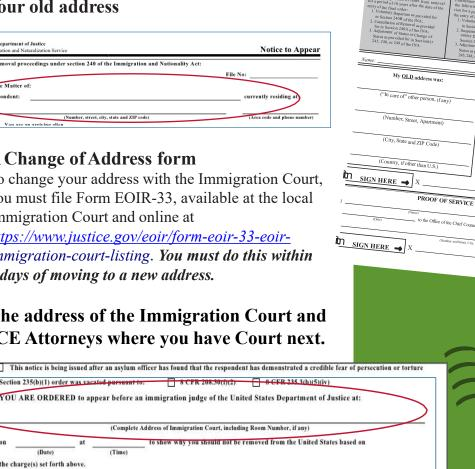
A Change of Address form

To change your address with the Immigration Court, you must file Form EOIR-33, available at the local Immigration Court and online at

https://www.justice.gov/eoir/form-eoir-33-eoirimmigration-court-listing. You must do this within 5 days of moving to a new address.

The address of the Immigration Court and ICE Attorneys where you have Court next.

(Signature and Title of Issuing Officer)



1. Complete the Change of Address form (Form EOIR-33) and make three additional copies.

* 2. Mail the original Change of Address form to the Immigration Court. (This can also be completed online at https:// www.justice.gov/eoir/form-eoir-33-eoir*immigration-court-listing*)

- *3. Mail one copy of the Change of Address form to the ICE Attorneys. To find the address of the ICE attorneys, go to: https:// www.ice.gov/contact/field-offices? office=12 and look for the state and city of your new address.
- 4. Provide one copy of the Change of Address Form to the ICE Officer at check-in.
- 5. Keep one copy of the Change of Address form in a safe place for your records.
- You will need to complete a Change of Address form for each member of your family who is in Immigration Court proceedings.
- *You should send the documents via certified mail so you have proof that you sent them. This means that you request a receipt be returned to you as proof that you sent the documents. You can send certified mail from any post office.

After you have sent the documents keep calling 1-800-898-7180

to verify the date and location of your next hearing before the Immigration Court.