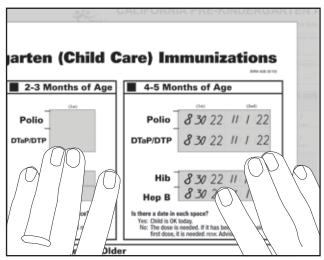
Windows for Pre-Kindergarten (Child Care) Immunizations

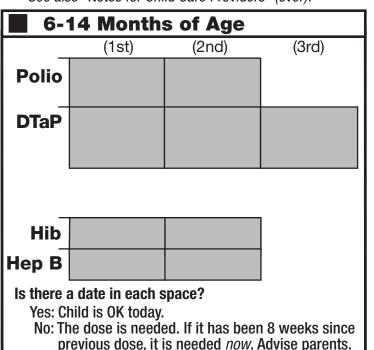
How to use these Windows:



Determine the age of the child in months, then find the right age window. Line the window up over the date boxes on the child's Blue Card.

Immunization requirements are met if there are dates in each window.

See also "Notes for Child Care Providers" (over).

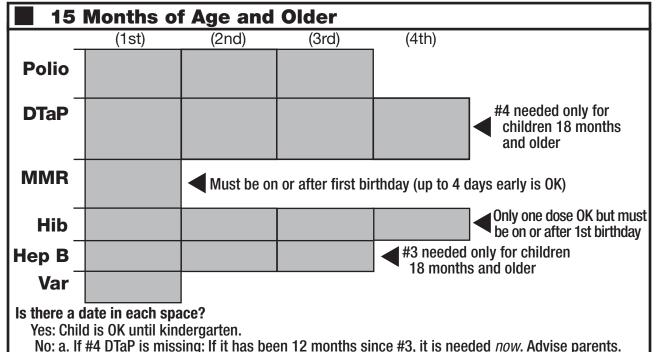


2-3 Months of Age		
_	(1st)	
Polio		
DTaP		
_		
Hib_		
Hep B		
Is there a date in each space?		
Yes: Child is OK today.		
No: The dose is needed <i>now</i> .		
Advise parents.		

Polio
DTaP

Hib
Hep B

Is there a date in each space?
Yes: Child is OK today.
No: The dose is needed. If it has been 8 weeks since first dose, it is needed now. Advise parents.



b. Others: If it has been 8 weeks since the previous dose, it is needed *now*. Advise parents.



Notes for Child Care Providers

1. The California School Immunization Law requires that you make sure all the children you care for have their immunizations.

To do this, you will need to:

A. Ask parents to present their child's immunization record. Parents may request access to their child's digital immunization record at:

myvaccinerecord.cdph.ca.gov.



	
B. Record all of the child's immunization dates on a Blue Card	
(the California Pre-Kindergarten and School Immuniza	tion Record)
or similar record.	

- C. Determine if the child has had all the immunizations required.

 These Windows for Immunizations can help. For children younger than 18 months of age, you will need to repeat the process until all immunizations are complete. Parents have 30 days from the date a child ages into new requirements to give you updated records.
- 2. Supplies of the Blue Card are available free from the Immunization Program at your local health department (bit.ly/CAlhd) and from some resource and referral agencies.