Journeys Home:

Early insights into the dynamics of homelessness





Motivation

- White Paper → National Homelessness Research Agenda
 - "to improve the evidence base for preventing and responding to homelessness"
- Census counts = limited
- Longitudinal data
 - Critical for understanding pathways
 - Previous studies = small / group-specific samples

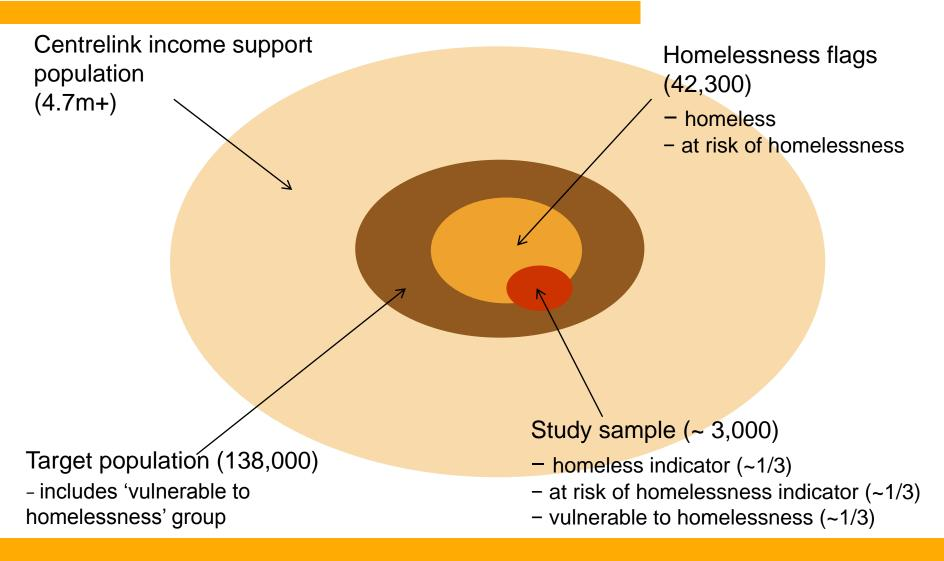
(Selected) Research Questions

- How persistent / episodic is homelessness?
- What factors are associated with instability/stability in housing?
- What characteristics distinguish at-risk families that become homeless from those that do not?
- What are the protective factors for staying out of homelessness?
- What are the triggers that lead to homelessness?
- What are the factors that are important in the road out of homelessness?

Key Design Features

- 4-wave panel; 6-month intervals
 - plus small scale pilot
- Sample
 - Stratified by region and clustered: 36 locations
 - 3 sub-samples
 - Size: ~3000 cases issued to field
- Only follow persons that respond at w1
- F2F (CAPI) interviews wherever possible
 - Telephone is an option
- \$40 incentive
- Average interview length = 1 hr (in w1), 35 mins (w2+)

Population and sample



W1 & W2 Response Outcomes

	Wave 1		Wave 2	
	N	% of total in-scope	N	% of total in-scope
Out-of-scope	273		22	
Non-contact	500	18.4	68	4.1
Other non-response*	537	19.5	63	3.8
Interviews	1682	61.9	1529	92.1
TOTAL sample issued	2992	100.0	1682	100.0
* Refusal, incapable or contact made but no interview resulted.				

Profile of Respondents (1)

	JH Wave 1	JH Wave 2	Australian population	
Male	54.7	53.3	49.4	
Female	45.3	46.7	50.6	
15-17 years	9.5	6.2	4.8	
18-20 years	16.5	19.0	5.1	
21-24 years	12.6	13.1	7.3	
25-34 years	21.7	21.4	17.7	
35-44 years	20.0	19.7	17.3	
45-54 years	14.0	15.0	16.7	
55-64 years	4.8	4.7	14.1	
65+ years	0.9	1.0	16.9	
Aboriginal or Torres Strait Islander	19.7	19.0	2.5	
Australian born	87.5	87.6	73.2	
Born overseas (English-speaking)	5.8	6.0	26.9	
Born overseas (non-English-speaking)	6.7	6.3	26.8	
Married/defacto	17.3	22.0	63.7	
Have dependent children	19.8	23.0	33.9	
N	1,681	1,529		

Profile of Respondents (2)

	JH Wave 1	JH Wave 2	Australian population
Highest education qualification			
Tertiary qualification	27.9	27.5	50.2
Completed Yr 12 or equivalent	11.3	11.6	20.6
Completed Year 10 or 11 or equivalent	39.5	40.0	21.4
Completed Year 9 or below	20.1	19.7	7.7
Undetermined	1.1	1.2	
Labour force status			
Employed	20.1	24.3	62.6
Unemployed	29.9	25.4	3.4
Not in labour force	50.1	50.3	34.0
N	1,681	1,529	

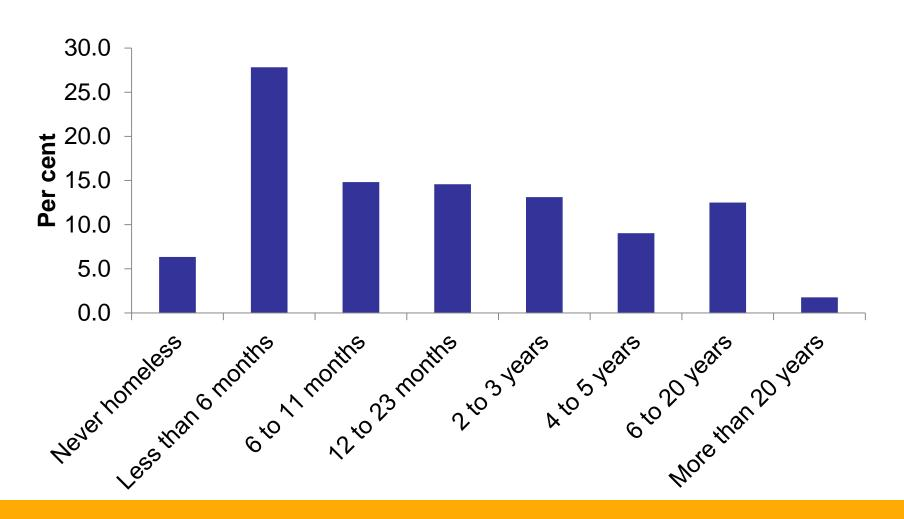
Profile of Respondents (3)

	JH Wave 1	JH Wave 2	Australian population ¹
Diagnosed mental health condition			
Bipolar effective disorder	11.0	12.2	2.9
Schizophrenia	8.9	9.8	n.a.
Depression	53.5	57.5	11.6 ²
Post-traumatic stress disorder ³	19.7	22.1	12.2
Anxiety disorder ³	41.3	45.5	26.3
N	1,681	1,529	

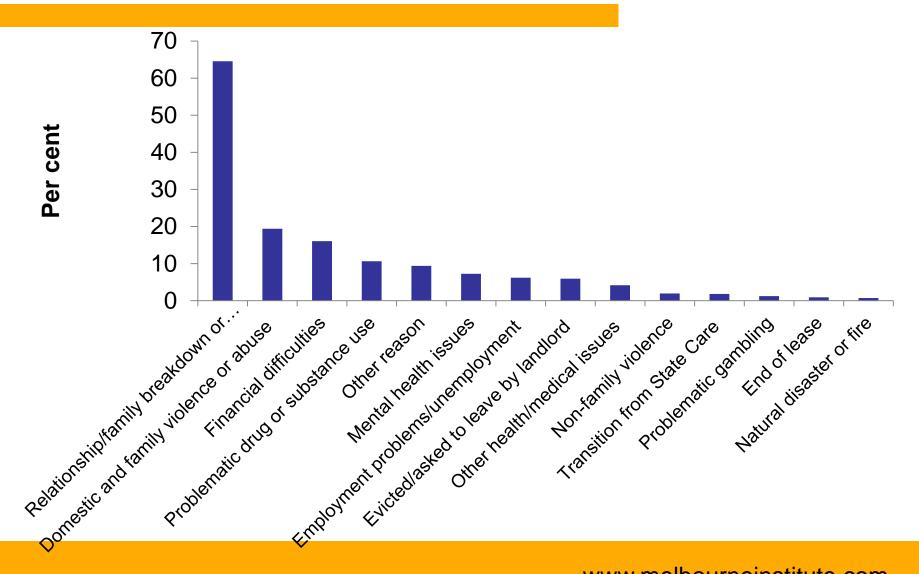
Housing transitions, %

	Wave 2				
Wave 1	Homeless	Marginal housing	Stable housing	Total (%)	Total (n)
Homeless	53.7	17.6	28.2	100.0	341
Marginal housing	8.0	50.5	40.3	100.0	402
Stable housing	8.8	11.6	78.4	100.0	777
Total (%)	18.8	23.1	56.9	100.0	
Total (n)	287	353	870		1,529

Lifetime experience of homelessness



Main reason first became homeless



Psychological distress

	Homeless transitions					
	Homeless W1 and W2	Homeless W2	Homeless W1	Not homeless	Total	
No PD (0-7)	45.4	41.0	54.5	55.2	52.8	
Mild to moderate PD (8-12)	26.2	20.0	19.9	23.5	23.2	
Serious PD (13-24)	25.1	37.0	23.1	20.2	22.4	
Average score	8.4	10.3	7.6	7.5	7.8	
Total (N)	183	100	156	1,064	1,529	

Conclusions

- Profile of JH respondents very different to that of general population
- Respondents housing situation appears to vary considerably over time:
 - Between 18 to 24% homeless at either interview;
 - 40% experienced homelessness over survey period;
 - Over 90% experienced homelessness in lifetime.

Conclusions (tentative)

- Family breakdown/conflict leading trigger of homelessness
- Highest levels of psychological distress experienced by those entering homelessness – higher even than remaining homeless
 - Adaptation?
- Support services need to be sensitive to this

Further information

 http://www.melbourneinstitute.com/journeys_ home/