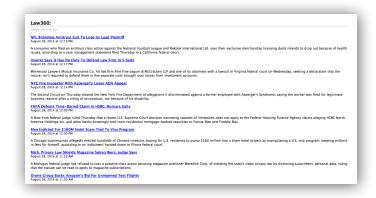


Law360 provides RSS feeds for all of its news content. These feeds provide a live stream of published news articles, and articles will appear in the RSS feed at the same time they appear on the Law360 website.

When a Law360 RSS feed is added to an RSS reader, newly published headlines and summaries will appear in the reader whenever the feed is refreshed. (Refresh frequency is set by the RSS reader, not Law360.)

The first step in setting up an RSS feed is figuring out what content you want to import a feed for.



RSS feeds can be broad or narrow. For example, you can set up a feed for all Law360 news, or for a very specific search. Most often, users set up feeds for individual sections.

# To set up an RSS feed for all news headlines/summaries:

- 1. Go to www.law360.com.
- 2. Click on the magnifying glass in the empty search box, which performs a search for all of our content.
- 3. On the search results page, click **News & Expert Analysis** in the left sidebar or **More Results** below the preview list of news articles.
- 4. On the next page, click RSS at the top right, above the news search results.
- 5. Copy the URL from the RSS page, and enter it into your RSS reader.

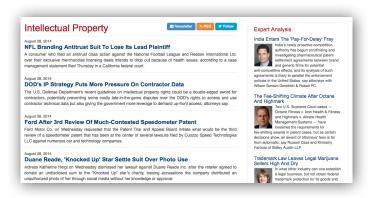
### **RSS Feeds for Custom Searches**

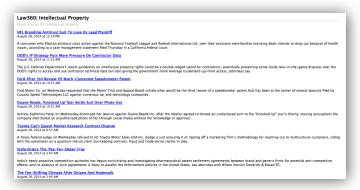
You can set up an RSS feed for any search query, as well. Instead of performing a blank search as described above, enter your specific query into the search box at the top of the website, then follow steps 3 through 5 above.

For more information on customized searches on the Law360 website, please see the Law360 Advanced Search Guide.

## **RSS Feeds for Sections**

We also provide unique RSS feeds for each of our 50+ news sections.





In order to set up a section RSS feed, visit any of our section pages (<u>listed here</u>), click the top right of the page, and add the RSS feed URL to your RSS reader.

You'll see all headlines and summaries for that section as they're published on our site.

#### **Practice Areas**

**Appellate** 

Bankruptcy

**Capital Markets** 

**Class Action** 

**Commercial Contracts** 

Competition

**Consumer Protection** 

Corporate

**Employment** 

Environmental

**Government Contracts** 

<u>Immigration</u>

Insurance

Intellectual Property

International Arbitration

International Trade

**Legal Ethics** 

Mergers & Acquisitions

**Native American** 

**Privacy** 

**Product Liability** 

**Project Finance** 

**Public Policy** 

Securities

Tax

Trials

White Collar

#### **Industries**

Aerospace & Defense

**Asset Management** 

<u>Automotive</u>

**Banking** 

Energy

Food & Beverage

Health

**Hospitality** 

Life Sciences

Media & Entertainment

**Private Equity** 

Real Estate

Retail & E-Commerce

Sports

**Technology** 

**Telecommunications** 

**Transportation** 

#### **States**

California

Florida

**New Jersey** 

**New York** 

Pennsylvania

**Texas** 

# RSS Feeds for Cases and Organizations

(requires Platform subscription)

at

Platform subscribers can also set up RSS feeds for cases and organizations when logged in with their username and password.

- 1. Set up a news or case alert by clicking the red button on a case search results page; a specific case page; or an organization's news, new cases, or case activity page.
- 2. Select My Feeds and Alerts from the drop-down account menu in the top toolbar.
- 3. Click next to the search, and copy the resulting RSS feed URL to your RSS reader.